
Kharkov 1942/1943

"WB-95" system



Game and System author: Wojciech Zalewski Cover: Arkadiusz Wróbel Map: Wojciech Zalewski Translation: Roman Mękicki

Playtest: Roman Mękicki, Bartłomiej Batkowski, Szymon Kucharski, Jan Kopczyk, Maciej i Grzegorz Rygalscy, Maciej Sarnacki, Krzysztof Supruniuk, Tomsz Ceynowa

Publisher: Taktyka i Strategia

www.taktykaistrategia.pl

Table of Contents

1.0	Basic Information	3
2.0	Phases and Turns	7
3.0	Movement	8
4.0	Zone of Control	9
5.0	Combat	10
6.0	Artillery	16
7.0	Fortifications	19
8.0	Air Units	21
9.0	Headquarter (HQ)	24
10.0	Supply	25
11.0	Reinforcements	27
12.0	Strategic Movement	29
13.0	Tactical Concentration	29
14.0	Bridges	30
15.0	Special Units	31
16.0	Unit Masking	32

1.0 Basic Information

[1.1] Map

Map with dimensions 40 x 28 inches covers area where the battle was fought at the 1942 and 1943, hills, mountains, rivers, streams and roads.

In order to play the game comfortably there is hexagonal grid that divides the map into fields called hexes. Each hex has unique number which allows to easily defining unit's position on the map. Each hex represents ~3 kilometers (~1.86 miles).

Legend for each terrain feature can be found in TERRAIN TABLE at the end of this rule book.

[1.2] Counters

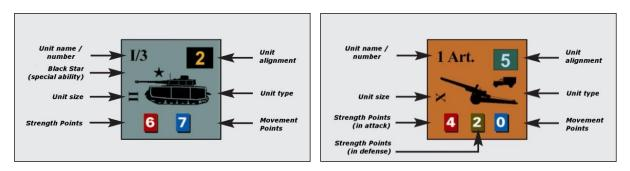
Game provides three types of counters:

- units
- field fortifications
- auxiliary counters



Some scenarios may contain different types of counters which are described in the scenario's notes.

Each unit counter shows all its characteristics relevant for the game play. At the top there is unit name/number (on the left) and unit's alignment (division, corps or army) name/number (on the right). In the middle there is unit size and icon representing unit's type. At the bottom there are Strength Points (in case of artillery units there are two values) and Movement Points values.



Most counters in the game are printed on two sides. If unit has full strength printed on the top side of a counter and weaker strength on the reverse then it has 2 Combat Efficiency Levels (CEL – see 1.4 Definitions). Unit counter that is printed just on top side has 1 CEL.

Artillery units (except mechanized artillery) has only one CEL even though there often is a reverse for their counter This is due to the fact that artillery counters reflect transport and combat setup of the unit (see 6.2.2).

Mechanized artillery unit, due to its maneuverability, has characteristics of regular units and usually has 2 CELs.

Reducing a unit (loosing 1 CEL) is flipping a full strength unit's counter onto weaker side. Unit that loses all its CELs is eliminated from the game.



counter top



counter back (reverse)

[1.3] Types of Units

For movement purposes units are divided into:

Motorized Units

Mechanized (units equipped with tracked or half-tracked vehicles):



Trucked (units equipped with wheeled vehicles):



 $Note that \ each \ non-mechanized \ artillery \ unit \ is \ treated \ as \ motorized \ (trucked) \ unit \ even \ if \ there \ is \ no \ truck \ symbol \ on \ the \ counter.$

Non-Motorized Units



Air Units



Unit size symbol allows for easy counter identification:

Unit Size



<u>Note</u>: on rare occasions (due to unusually great strength) there may be company counters in the game – company symbol is '-C' and it is marked with single bar (\mathbf{I}).



In scenario setup units are described by their type and size (e.g. INF-R, ARM-BR). In obvious cases (complete infantry division or complete Soviet corps) size appendix is omitted (e.g. INF for all division units or CAV for all Soviet cavalry corps units).

[1.4] Definitions

Strength Point (SP)	=>	Reflects unit's strength/morale/training/experience and other factors influencing unit's combat power.
Movement Point (MP)	=>	Reflects unit's maneuverability. It limits unit's movement range.
Zone of Control (ZOC)	=>	Marks unit's ability to influence its neighborhood
Combat Efficiency Level (CEL)	=>	Marks unit's hardiness - ability to fight and sustain loses.
Out of Supply (OoS)	=>	Marks unit's supply level and its influence on unit's morale. The higher OoS level the bigger chance for unit's surrender.

[1.5] Combat Ratio

Combat Ratio (**CR**) is column in COMBAT table where combat result is to be looked up after 2 dice (2K6) roll.

CR is calculated as follows:

- 1. Attacking Player units' SPs are divided by defending Player units' SPs which, after rounding (see [1.7]), yields initial combat ratio.
- 2. Initial combat ratio is modified by both Players' Combat Modifiers (see [1.6]) in order to calculate final combat ratio.

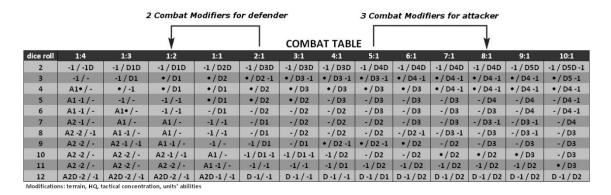
Example:

Two infantry units, having 4 SPs each, attack enemy infantry unit with 5 SPs. Total attacker's strength is 8. Total defender's strength is 5. Combat ratio is 1.6:1 and after rounding 2:1.

[1.6] Combat modifier

Combat Modifier (CM) is column shift applied on initial CR in order to obtain its final value. Both attacking and defending units can gain CMs through various factors like terrain, fortifications, unit's special abilities and tactical concentration.

Defender's CMs lower initial Combat Ratio (shift initial CR column in COMBAT table to the left) while attacker's CMs increase initial Combat Ratio (shift initial CR column in COMBAT table to the right).



Maximum and minimum Combat Ratio from COMBAT table can **never** be exceeded.

Example:

- a) Attacker units' total strength is 8 and they have 3 combat modifiers. Defending units' total strength is 3 and they have 1 combat modifier.
 - \Rightarrow *Initial combat ration is* 8:3 => 2.67:1 => 3:1.
 - ⇒ After attacker's CMs are applied combat ratio increases to 6:1.
 - \Rightarrow After defender's CMs are applied, final combat ratio is set to 5:1.
- b) Attacker units' total strength is 18 and they have 7 combat modifiers. Defending unit strength is 4 and it has 2 combat modifiers.
 - \Rightarrow *Initial combat ration is 5:1.*
 - \Rightarrow After attacker CMs are applied combat ratio is 13:1.
 - ⇒ Combat Ratio cannot exceed maximum from COMBAT table (10:1) therefore it is reduced to 10:1
 - ⇒ After defender's CMs are applied, combat ratio is set to 8:1.

Players must use all combat modifiers gained from terrain, fortifications and tactical concentration. Use of unit's special abilities (see 15.1 and 15.4) is voluntary.

[1.7] Rounding

Any integer number division is rounded up.

Example:

- a) If unit with strength of 1 SP should have it halved, its strength is still counted as 1.
- b) 5 divided by 2 is 2.5. After rounding it is 3.

For combat ratio calculations any initial CR below .5 is to be rounded down and any result above or equal to .5 is to be rounded up.

Example:

- a) Attacker has 3 SPs while defender has 2 SPs. Combat Ratio is 3:2 => 1.5:1 => 2:1.
- b) Combat Ratio 6.49:1 is to be rounded to 6:1.

[1.8] Dice Rolls

Game has standardized way of naming dice rolls. In the system Players use 6-sided dice and throughout game play may be required to roll it.

Player may be required to roll dice several times and sum up the results (instead of rolling just one dice Player(s) may have two or more and roll them at once ©)

Example:

- a) One 6-sided dice roll is described as 1K6
- b) Two 6-sided dices roll (with summing up the results) is described as 2K6
- c) And so on...

2.0 Phases and Turns

[2.1] General Rules

- **2.1.1** Game play in WB95 system is divided into turns. Every turn allows or obliges players to make certain actions (movement, attack, supply check etc.).
- **2.1.2** All actions in a turn are grouped into phases. Every phase allows for given set of actions only. Performing an action outside correct phase is prohibited.
- **2.1.3** Each turn is finished after all Phases have been completed.
 - **2.1.4** Players cannot change order of phases. A phase can be omitted if there are no mandatory actions and both players choose not to perform voluntary ones.
- **2.1.5** After turn has been completed, players move TURNS (ETAPY) counter by one position and start over a new turn.
- **2.1.6** One turn represents 1 day of a battle.

ETAP

[2.2] **Phases**

Player with initiative (moves first) – player A.

Player without initiative (moves second) – player B.

Phase 1 – Air Phase

During this phase both Players can assign air missions for their air units (see 8.0). Players should choose location of air counters secretly to reduce the chance of enemy counter actions (see 8.1.8).

Phase 2 – Artillery Barrage of Player A (see [6.5])

If scenario allows, Player A can conduct artillery barrage on enemy units.

Phase 3 – Movement of Player A (see [3.0])

Player A can move his units or build field fortifications. His reinforcements can enter the map. Instead of movement units can be selected for Strategic Movement (by covering them with 'Strategic Movement' marker)

Phase 4 – Attack of Player A (see [5.0])

Player A carries obligatory (see 5.1.3 and 5.1.4) and voluntary attacks. Order of combat is chosen by Player A, but Phase can end only when all mandatory attacks are made.

Phase 5 – Strategic Movement of Player A (see [12.0])

All Player's A units that are covered with 'Strategic Movement' marker can move. Player A can also enter reinforcements on the map.

Phase 6 – Supply Phase of Player A (see [10.0]) – following actions are made:

- 1. Player A must trace line of supply to all his units. Unit that cannot be supplied must be covered with marker reflecting their out of supply (OoS) level.
- 2. Unit that is out of supply must undergo surrender test (see 10.2.6).
- 3. Supplied units span control over hexes within their Zone of Control (see 4.3).
- 4. HQ may start bridge building.

Phase 7 – Air Phase

Analogous to Phase 1.

Phase 8 – Artillery Barrage of Player B

Analogous to Phase 2.

Phase 9 – Movement of Player B

Analogous to Phase 3.

Phase 10 – Attack of Player B

Analogous to Phase 4.

Phase 11 – Strategic Movement of Player B

Analogous to Phase 5.

Phase 12 – Supply Phase of Player B

Analogous to Phase 6.

3.0 Movement

[3.1] General Rules

- **3.1.1** Players can move their units during Movement Phases (regular movement Phases 3 and 9, strategic movement Phases 5 and 11), and Combat Phases (pursuit and retreat Phases 4 and 10).
- **3.1.2** Retreat and Pursuit has additional limitations see [5.3] and [5.4].
- **3.1.3** Order of units to be moved during any Movement Phase is Player's choice.
- **3.1.4** Unit cannot "overleap" a hex during movement. There must be continuous path of hexes between unit's start hex and unit's target hex.
- **3.1.5** Players units' movement and/or maneuvers during Movement Phases are limited by each unit's MPs.
- **3.1.6** Unit does not need to use all its MPs, but any "saved" MPs do not carry over to next turn
- **3.1.7** Unit cannot pass its MPs to other units.
- **3.1.8** Unit cannot enter hex occupied by enemy units.
- **3.1.9** Any number of units can move through a hex.
- **3.1.10** Unit can move through a hex occupied by friendly units regardless of stacking limits.
- **3.1.11** Cost of entering a hex for a unit depends on unit type and terrain on the hex. All modifications are listed in TERRAIN INFLUENCE table.
- **3.1.12** Terrain costs are cumulated

Example:

If, for mechanized unit, cost of entering forest is +1, cost of crossing a stream is +2 and base cost of clear terrain entry is 2 MPs then such unit will pay 5 MPs for entering a hex with forest through a stream.

3.1.13 Maximum cost of entering a hex cannot be higher that unit's initial MPs (number of MPs unit has at the beginning of Movement Phase).

Example:

- a) Mechanized units starts movement phase with 7 MPs. Unit can always enter adjacent hex, even if cumulated cost is higher than 7. If cost of entering adjacent hex was 9 MPs unit can enter the hex.
- b) Infantry unit out of supply (normally having 4 MPs) starts Movement Phase with 2 MPs. If cost of entering adjacent hex is 3 MPs the unit can still enter the hex without increasing its OoS level.

Note: The intention of the rule is that unit is always able to move by at least 1 hex.

[3.2] Stacking

- **3.2.1** After the end of any phase there cannot be more than 8 CELs on one hex.
- **3.2.2** Each Headquarter is counted as 1 CEL for stacking limit.

4.0 Zone of Control

Zone of Control reflects unit's ability to influence its surroundings which denies enemy to move freely through such area.

[4.1] General Rules

- **4.1.1** ZoC spans onto unit's all adjacent hexes.
- **4.1.2** All regular units have ZoC.
- **4.1.3** ZoC does not extend through big rivers.
- **4.1.4** ZoC does not extend on terrain impassable for unit of given type.

Example:

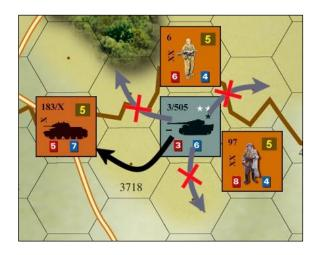
Motorized units do not influence adjacent swamp hexes. They don't have ZoC on such hexes.

- **4.1.5** There can be any number of ZoCs on one hex (both friendly and enemy). Many ZoCs on one hex means only that this hex is influenced by many units.
- **4.1.6** ZoC allows hex control.



[4.2] Movement Influence

- **4.2.1** Unit that entered enemy ZoC must stop (cannot use its MPs in this Movement Phase any more).
- **4.2.2** Entering enemy ZoC does not cost additional MPs.
- **4.2.3** Moving in ZoC of single unit is possible only during pursuit.
- **4.2.4** During Movement Phase a unit can **leave** enemy ZoC and enter other (or reenter the same) enemy ZoC.
- **4.2.5** Unit can move directly from one enemy ZoC into different enemy's ZoC.



4.2.6 Leaving enemy ZoC cost 1 MP.

[4.3] Hex Control

Hex control allows capturing game scenario objectives like towns or other important hexes.

- **4.3.1** At the beginning of the game Players control all hexes within their territory (behind frontline).
- **4.3.2** Player gains control of enemy hex when his unit is on the hex at the end of Player's Supply Phase.

OR

- **4.3.3** Player gains control of a hex if his unit's ZoC is influencing the hex and there are no enemy ZoCs influencing this hex at the end of Player's Supply Phase.
- **4.3.4** Unit that surrendered during given Supply Phase does not provide control for any hexes.
- **4.3.5** Only supplied units can control adjacent hexes (in their ZoC).
- **4.3.6** Enemy ZoC (even of OoS units see 10.2) denies control of an unoccupied hex (so if hex is unoccupied but in ZoCs of opposing units, neither Player controls it).

5.0 Combat

Direct combat between units is resolved during Combat Phase. In this phase unit can be attacked by regular units supported by aircrafts and artillery. Air attacks can be carried in Air Phase (by aircrafts only).

[5.1] General Rules

- **5.1.1** Unit can fight only once during Combat Phase
- **5.1.2** Regular unit can attack enemy unit on adjacent hex only.
- **5.1.3** Unit in enemy ZoC **must** attack unless it is in fortifications (see 7.1.11 and 7.2.5).
- **5.1.4** Enemy unit having attacking Player's units in its ZoC **must** be attacked.
- **5.1.5** For single combat either attacker or defender must be on one hex.

Example:

a) American armored regiment unit enters ZoC of German infantry unit. In nearest Combat Phase American unit must attack (but not necessarily above mentioned German infantry) and German unit must be attacked (but not necessarily by American armor).

- b) Soviet mechanized brigade enters hex adjacent to Romanian cavalry which is on swamps. Soviet ZoC does not extend onto swamps but since Soviets are in Romanian ZoC the cavalry must be attacked. Alternately Romanian cavalry would not need to attack Soviets as its ZoC does not reach them.
- c) Unit A has 3 enemy units (1, 2 and 3) on 3 adjacent hexes in its ZoC. Units 2

and 3 are entrenched, while unit 1 is not. Unit 1 is in ZoC of another unit **B**. In this case unit 1 must attack (5.1.3) which means that both units A and B must be attacked (5.1.4).

Following scenarios are possible:

- ⇒ Unit 1 attacks both units A and B. Then units 2 and 3 cannot participate in attack (because either side of a combat must be on one hex).
- ⇒ Unit 1 attacks unit B only then there must be an attack made on unit A made by either unit 2 or 3 (or both) even though they are entrenched.



- **5.1.6** Attacking Player chooses order of the attacks.
- **5.1.7** Attacking Player chooses when Combat Phase finishes (decides on voluntary attacks), but not sooner than 5.1.3 and 5.1.4 are satisfied.
- **5.1.8** Player owning the units decides which of his units take losses inflicted during combat.
- **5.1.9** Attack on HQ alone on hex is always resolved at maximum Combat Ratio (rightmost column) in COMBAT TABLE. HQ cannot retreat in such combat and sustain loses according to 5.3.7.
- **5.1.10** Towed units (towed artillery, anti-tank (AT), anti-aircraft (AA) guns etc.) cannot attack in direct combat.

[5.2] Combat Procedure

- **5.2.1** Combat procedure is as follows:
 - a) Attacker selects attacking unit(s) and their target(s).
 - b) Both sides total SPs and combat modifiers are counted.
 - c) Combat ratio is calculated (see [1.5])
 - d) Combat modifiers are applied (see [1.6]).
 - e) Two dice (2K6) are rolled.
 - f) Intersection of final combat ratio column with row respective to dice roll provides combat result. It should be applied before g) in following order: first loss of SPs, than retreats and pursuits if any.
 - g) Any rolls for disorganization are made.

Example:

German armored division attacks 2 Soviet cavalry brigades that are in the woods (not fortified). German total strength is 17 SPs. Soviet total strength is 8 SPs. Germans have 1 CM for Tactical Concentration and 1 CM for black star modifier (2 in total). Soviets have 1 CM for woods.

For this combat initial combat ratio is 17:8 = 2:1. Final combat ration must include both Players' CMs which makes it 3:1. If combat result is B2/-1 then Germans must lose 1 CEL (in unit(s) that used black star modifier) and Soviet must:

 \Rightarrow lose 2 CEL and does not retreat.

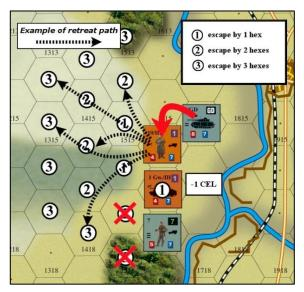
- \Rightarrow lose 1 CEL and retreat by 1 hex.
- ⇒ retreat by 2 hexes (1 disorganization test must be made).

Note:

Combat results are explained below COMBAT table.

[5.3] Retreat

- **5.3.1** Unit retreat when a combat result is Dx or Ax (x marks number of hexes unit to retreat).
- **5.3.2** Unit retreat by given number of hexes from hex they fought.
- **5.3.3** During retreat unit cannot enter enemy ZoC, impassable terrain or leave the map.
- **5.3.4** Unit can retreat through hexes in enemy ZoC if they are occupied by friendly unit(s). For each hex of such retreat unit loses additional 1 CEL.



Example:

Above picture shows retreat hexes available for Soviet infantry after successful attack by German armored battalion.

If Soviet Player decides to retreat on friendly armored unit then retreating unit must lose 1 CEL.

- **5.3.5** During retreat unit can cross big river only through bridge.
- **5.3.6** Unit cannot finish retreat on hex where it would cause exceeding stacking limit. Unit can retreat **through** such hexes.
- **5.3.7** Unit can choose not to retreat each hex of such *sustained retreat* cost 1 CEL reduced from units that do not retreat by required number of hexes.

Example:

Combat result is D3. Player has 4options:

- \Rightarrow withdraw by 3 hexes
- ⇒ withdraw by 2 hexes and carry additional loss of 1 CEL
- \Rightarrow withdraw by 1 hex and carry additional loss of 2 CELs.
- \Rightarrow keep position and lose 3 CELs
- **5.3.8** Additional losses due to sustained retreat are taken regardless on number of hexes units occupied before the combat.

Example:

Soviet guard division is attacked by 3 German armored battalions (from 3 different hexes). If attacking Germans receive combat result A1 and German Player wants to keep positions he must carry loss of 1 CEL from any of 3 units that took part in the attack.

If German Player does not want to lose 1 CEL he must withdraw all 3 units by 1 hex.

German Player may also leave some units (e.g. 2 of 3 attacking) and withdraw the rest. In this case he must carry loss of 1 CEL from unit(s) that remained on the position(s).

5.3.9 Retreat obliges Player to conduct disorganization test(s) (see 5.6.2). Player must make test for each (except the first one) hex of his retreat path.

Example:

- a) Attacker received combat result A2 and retreated by 2 hexes. It must make 1 disorganization test.
- b) Defender received combat result D4 and retreated by 3 hexes. 2 disorganization tests must be made.
- c) Result D3 result and retreat by 1 hex does not require making disorganization test.
- **5.3.10** After retreat, in next Movement Phase, unit cannot build Field Fortifications.

[5.4] Pursuit

5.4.1 If enemy units retreated as a result of a combat, then opposing units can pursuit.

Note:

Defender can also pursuit – if attacker retreats after unsuccessful assault (result Ax).

- **5.4.2** Pursuit must be made through retreat path and allows leaving it by 1 hex.
- **5.4.3** If several units retreated through different paths then pursuing Player can choose any one of them.
- **5.4.4** First hex of any pursuit must be the hex emptied by retreating unit(s).
- **5.4.5** Enemy ZoCs are ignored during pursuit.
- **5.4.6** Pursuing units can move number of hexes not greater than length of retreat path.

Example:

Defending German 167 Regiment received combat result D4. It retreated by 3 hexes. In this situation pursuit can be made by up to 3 hexes and first hex must be the one emptied by defender.



- **5.4.7** Pursuit is not limited by MPs unit has but it cannot enter impassable terrain or leave the map.
- **5.4.8** Pursuing unit must stop after it crosses big river.
- **5.4.9** Towed units cannot pursuit.
- **5.4.10** If enemy unit was eliminated in combat then victorious units can enter emptied hex and **move** on any adjacent hex (all movement limitations, especially influence of enemy ZoCs, apply in this case).




[5.5] Terrain Influence

- **5.5.1** Terrain effect on combat is described in TERRAIN EFFECT table.
- **5.5.2** Terrain influence on combat is cumulated.

Example:

If defender is in woods (+1 CM) and is attacked through river (+1 CM) then defending Player gains +2 CMs for this fight.

- **5.5.3** If defender fights on multiple hexes the one with most SPs is counted for any CMs gained by defender.
- **5.5.4** Rivers and/or streams influence combat only when more than half of SPs of attacking units assault through this obstacle.



[5.6] Disorganization

- **5.6.1** Unit becomes disorganized during combat (direct combat, artillery attack or air attack) in three cases:
 - ⇒ combat result marks disorganization (e.g. result D3D means that defender retreats by 3 hexes and becomes disorganized)
 - ⇒ attacking Player fails disorganization test (marked by black dot in given combat result table).
 - ⇒ Defender fails disorganization test after retreat.
- **5.6.2 Disorganization test** requires Player to throw 2 dices (2K6). If result is higher or equal than unit morale limit, then it become(s) disorganized.

Nation	Unit type	Morale limit
	SS units	12
Germans	Wehrmacht	11
	Italians, Volkssturm	9
	Americans, British, Poles	11
Allies	French, Romanians, Hungarians	9
Ailles	Belgians, Dutch	8
	Italians	7
Coviete	Guards, Poles	11
Soviets	others	10

5.6.3 Artillery can be disorganized only if it fights on hex adjacent to the enemy.

Example:

Artillery unit supported infantry attack from distance of 2 hexes. If attacking units becomes disorganized as a result of the attack, supporting artillery does not. If artillery supporting the attack were on hex adjacent to enemy units being attacked than it would disorganize together with regular units.

- **5.6.4** Disorganized unit has its strength (both in attack and defense) halved.
- **5.6.5** In order to organize unit must remain inactive during full turn.

Example.

- a) Unit became disorganized during combat. If unit remains inactive until end of its next Combat Phase than it regains full strength (after its next Combat Phase). In order to do this unit cannot move, attack or be attacked.
- b) Unit became disorganized as a result of air attack (phase 7). If unit does not move, attack or be attacked than it regains full strength at the end of phase 7 next turn.
- **5.6.6** Disorganized units are covered with disorganization marker.

Disorganization Markers







American



Soviet

6.0 Artillery

Artillery (as well as air units) can fight indirectly by supporting friendly regular units' attacks or defenses from remote hex(es).

[6.1] General Rules

6.1.1 Artillery is divided into 2 types: towed and self-propelled.





towed artillery

self-propelled artillery

- **6.1.2** Artillery range is **3** hexes.
- **6.1.3** Artillery can use ranged fire only when in combat setup (see 6.2).
- **6.1.4** Artillery can fire twice during the turn once in each Combat Phase.
- **6.1.5** Artillery units do not have ZoC; except situation described in 10.1.11.
- **6.1.6** Towed artillery has always 1 CEL.
- **6.1.7** Towed artillery can be eliminated by enemy regular unit entering its hex. During Movement Phase such action cost **1 MP** if artillery unit is in fortifications then cost increases by **1 MP**.

Example:

3 artillery units alone on hex can be eliminated if enemy regular unit enters the hex and spends 3 MPs. If artillery units were fortified then cost for such action would be 4 MPs.

[6.2] Movement

- **6.2.1** Towed artillery is always treated as trucked units.
- **6.2.2** Towed artillery has icon of a gun at the front (combat setup) and icon of a truck on the reverse (transport setup).





combat setup

transport setup

Note:

Some (older) games' counters do not have combat/transport setup printed. They have icon of a gun on the front and empty reverse side. For those, empty reverse should be treated as transport setup with MPs printed on the front of the counter. Those towed artillery units should be still treated as trucked units.







transport setup
(empty reverse)

- **6.2.3** Towed artillery can move only when in transport setup.
- **6.2.4** Change of setup is possible only during Movement Phase and cost 1 MP.

Note:

Above two points make it unable for the artillery in combat setup to withdraw after direct attack. In such situation artillery units must suffer loses and/or is eliminated by enemy units entering the hex during pursuit.

Example:

An infantry unit (2 CELs) and towed artillery unit (in combat setup) on one hex are attacked by the enemy. If combat result is D2 then following scenarios are possible:

- a) Infantry retreats by 2 hexes and enemy eliminates the artillery during pursuit.
- b) Artillery is eliminated (loss of 1 CEL) allowing infantry to retreat by 1 hex only.
- c) Both artillery and infantry suffers loss of 1 CEL. Artillery is eliminated but that allows the infantry unit to keep position.

Elimination of infantry unit (by losing 2 CELs) would not save the remaining artillery – attacking Player can enter its hex in pursuit and eliminate artillery unit.

If artillery was in transport setup it couldn't fight but would be able to retreat without taking loses.

[6.3] Support Fire

- **6.3.1** Artillery (only in combat setup) can support friendly regular units in combat adding its attack/defense strength to SPs of the fighting units.
- **6.3.2** For attack any of the attacking hexes must be within artillery's range.
- **6.3.3** For defense any of the defending hexes must be within artillery's range.
- **6.3.4** Artillery providing support fire does not suffer combat results (cannot pursuit or retreat, cannot disorganize etc.)
- **6.3.5** Support fire can be made on adjacent hex. In such situation artillery units suffer all combat effect.

[6.4] Ranged Attacks

- **6.4.1** Artillery (only in combat setup) can fire directly to enemy units on remote hexes in this case offensive SPs are used.
- **6.4.2** Procedure of a ranged attack is as follows:
 - a) Player declares number of units carrying the attack and select target (one hex) that must be within range of all attacking units.
 - b) Player sums total SPs of attacking artillery units and subtracts **doubled** terrain modifier of the defender.
 - c) Player rolls 2 dice (2K6).
 - d) Result is looked up in ARTILLERY FIRE table.
- **6.4.3** Ranged attack cannot be made on adjacent hexes.

- **6.4.4** Ranged attacks can be supported by air units.
- **6.4.5** Unit that is target of a ranged attack cannot be attacked directly in given Combat Phase. If they must be attacked (e.g. due to 5.1.3) then ranged attack **cannot** be made.
- **6.4.6** Artillery that was target of a ranged attack, after applying its result, can in the same phase support defense of friendly regular units.

Example:

Artillery unit was attacked by enemy artillery ranged fire. As a result artillery unit was disorganized. The unit can support defense of friendly units in the same Combat Phase using half of its defensive SPs.

6.4.7 Artillery can target objects (in this case also on adjacent hexes). Attack procedure is analogous to that in 6.4.2 (but no terrain modifiers are accounted for) and result is looked up in ATTACKS ON OBJECTS table.

[6.5] Barrage

- **6.5.1** Some scenarios allow making artillery barrage Players can execute it only when it is explicitly described in game scenario description.
- **6.5.2** Barrage is executed in Barrage Phase.
- **6.5.3** Barrage is carried analogous to 6.4 with firing artillery units strength **doubled**.
- **6.5.4** Barrage fire on one hex must be made by at least 2 artillery units.
- **6.5.5** Artillery units firing barrage cannot move in the same Movement Phase
- **6.5.6** Artillery unit firing barrage cannot support friendly units during next 2 Combat Phases (Player's attack and defense).
- **6.5.7** Barrage is limited by Ammo Units (AU) every artillery firing in the barrage must use 1 AU. Number of AUs available is described in the scenario.

Example:

If scenario allows for barrage during first 2 turns and provides 8 AUs for that it means that Player can (for example):

- ⇒ *Use available AUs in the first turn (if he has enough artillery units).*
- ⇒ Fire e.g. with 3 artillery units (using 3 AUs) during first turn and firing with 5 artillery units (using remaining 5 AUs) in the second turn.
- **6.5.8** Player does not have to execute the barrage nor use all AUs available.

[6.6] Direct Combat

- **6.6.1** Artillery attacked directly can support defense according to 6.3 only when stacked with at least one regular unit.
- **6.6.2** Artillery can support attack on adjacent hex according to 6.3 even without being stacked with regular unit.

Note:

This means that artillery practically always can support attack using its offensive SPs. Although support from hex adjacent to enemy may result in artillery disorganization.

6.6.3 Towed artillery in combat setup, alone on hex, defends always with **1 SP** when attacked directly. Defense of such hex is always 1 SP regardless of number of artillery units attacked.

Example:

Enemy attack 2 hexes: 1 hex is occupied by cavalry unit (regular unit) with 5 SPs and the second hex is occupied by 2 artillery units (in combat setup) having 5/3 SPs each.

- ⇒ *In such case defending units have 6 SPs*
- \Rightarrow *If the units were attacking they could use 15 SPs.*
- ⇒ If there were another regular unit with artillery on hex they could use their 6 defensive SPs.
- **6.6.4** Towed artillery in transport setup, alone on hex, defends analogous to 5.1.9.
- **6.6.5** Self-propelled artillery always fights using its offensive/defensive SPs.

7.0 Fortifications

[7.1] Field Fortifications

7.1.1 Field Fortifications (FF) are marked by putting respective auxiliary counter under the unit on the hex.



- **7.1.2** FF are built in Movement Phase by a regular unit that:
 - a) will not be moved AND
 - b) didn't retreat in last Combat Phase (it is allowed to sustain retreat and take loses).
- **7.1.3** Unit that retreated and is unable to leave enemy ZoC can build FF (7.1.2 b) can be ignored).
- **7.1.4** Building FF cost **all MPs** unit had at the beginning of Movement Phase.
- **7.1.5** FF is removed from the map if there is no unit on the hex at the end of the phase

Note:

This means that all units that were on the hex with Field Fortifications can leave and if other friendly unit enters the hex by the end of the phase it can use the same FF.

- **7.1.6** FF is removed when enemy unit enters the hex. The same FF cannot be used by opposite Players.
- **7.1.7** FF can be rebuilt on the same hex by both sides.
- **7.1.8** FF can be built on any terrain except swamps.
- **7.1.9** FF cannot be built on hexes with Fixed Positions.
- 7.1.10 FF provides 2 CMs for unit(s) defending in cities and 1 CM in other terrain.
- **7.1.11** Units on hex with FF do not need to attack (see 5.1.3).
- **7.1.12** FF does not add any cost for movement.

[7.2] Improved Fortifications

- **7.2.1** Improved Fortifications (IF) works analogous to Field Fortifications except:
 - they cannot be built, number of IFs available to the Player is provided in each scenario and Player places them on the map at the beginning of scenario
 - ⇒ IF is removed from the map only when enemy unit enters the hex.
 - ⇒ IF provides 2 CMs for defending units.

[7.3] Fixed Positions

7.3.1 Fixed Positions (FP) are marked on the map in the form of black-red lines or areas ("Zigfrid Line in Ardennes or Normandy beaches fortifications).



- **7.3.2** FP halves total SPs (including artillery and air support) of attacking units and provide additional 3 CMs for defender.
- **7.3.3** Some hexes may create independent FP group that provides different CMs bonus for defender.



7.3.4 FP is accounted for if no less than half of attacker's SPs assault through FP hex edge. If more attacker SPs are used for attack from the rear side of FP then defender loses all bonuses of FF (is treated as if defended in FF).

Example:

Infantry division is defending on Fixed Positions Line. It is attacked by 3 units: A, B and C. Attack by unit A is through FP line while attack by units B and C is not. Strength of attacking units on hex A is 15 SPs, strength of units on hex B is 5 SPs and strength of units on hex C i 10 SPs.

In this case defender receives all bonuses provided by Fixed Position line



(as enemy units attacking from the rear are not stronger than those attacking frontally). Nominal attack SPs of unit A will be smaller than those of units B and C due to the fact that its SPs will be halved.

If attacker regrouped and put additional SPs on hex B or C than defender didn't receive FP bonuses and would be treated as if he was in Field Fortifications.

Note that unit's A SPs are always halved (same as artillery and air support) even if no FP bonus is gained by defending unit due to stronger units attacking from the rear. What changes is CMs received by defender.

- **7.3.5** Units in FP do not need to attack (see 5.1.3).
- **7.3.6** Loses due to sustained retreat for units in FP are reduced by 1.

Example:

Above rule means that for combat result D1, if defender wants to keep position he does not carry additional loses, for D2 would need to carry loss of 1 CEL, for D3 would need to carry loss of 2 CELs etc.

7.3.7 Units in Fixed Positions are always supplied.

8.0 Air Units

For simplicity reasons game reflects only air operations that influenced main ground forces. Therefore game reflects only bombers and offensive air support and omits aspects

connected with fighters' combats. Air units are assumed to have fighters cover which provides very simple reflection of air combat if opposite Players happen to choose operation on the same or adjacent hex.







[8.1] General Rules

8.1.1 In the game air units are artificially grouped and represented by air counters with strength provided on them.

Note:

- 1. Some scenarios provide only number of air SPs available for Player. In such situation Player can freely divide them into air missions.
- 2. Some (older) games provide only number of air counters available (without strength printed). In such case Players should assume each counter is equivalent of 5 SPs (4 SPs for Soviet counters).
- **8.1.2** Air counters allow carrying air missions during Air Phases.
- **8.1.3** Air counter can be used for one air mission only.
- **8.1.4** Players can carry missions during any Air Phase.
- **8.1.5** Each counter can be used only once during a turn
- **8.1.6** There can be unlimited number of air counters on a hex.
- **8.1.7** Air missions should be chosen secretly by each Player during each Air Phase.
- **8.1.8** If enemy air units carry missions on same or adjacent hexes then air combat takes place.

Air combat procedure:

Each Player sums SPs used on a hex and adds result of one dice (1K6) roll. Player with lower result loses the combat and removes his counters from the map. Ties are rerolled until winning side is chosen.

8.1.9 Air units that were forced to retreat during air combat cannot be reused in the same turn.

[8.2] Air Missions

- **8.2.1** There are following missions:
 - ⇒ offensive support
 - ⇒ defensive support
 - ⇒ air attack
 - ⇒ objects destruction
 - ⇒ Soviet movement disorganization

- ⇒ rivers crossing disorganization
- ⇒ supply mission

[offensive support]

- **8.2.2** Air units supporting assault of regular units add their strength to SPs of attacking friendly units.
- **8.2.3** Air units can support artillery ranged attack SPs of aircraft units is added to SPs of firing artillery.

[defensive support]

8.2.4 Air units supporting defense of ground units add **half** of their strength to SPs of defending units.

Example:

Player chooses 3 units (having 13 SPs in total) to support defense of friendly infantry regiment. Strength added to this defense is 7 SPs.

8.2.5 Soviet air units cannot be used for defensive support.

[air attack]

- **8.2.6** Air units can attack enemy ground units. Effect of the attack is set according to AIR ATTACK table.
- **8.2.7** During air attack **doubled** defender's terrain modifiers are subtracted from total SPs of attacking air units.

Example:

Player chooses 20 SPs of air units to attack German armored battalion on hills (2 CMs). From initial SPs of attacking air units, 4 SPs (2 x 2 CMs) is subtracted. As a result attack is carried with 16 SPs.

[object destruction]

Currently the only object that air unit can target is bridge.

- **8.2.8** Results of air attack on an object are in ATTACKS ON OBJECTS table.
- **8.2.9** Terrain modifiers are not counted for attack on objects.
- **8.2.10** Minimum of **4 SPs** must be used to air attack objects.

[Soviet movement disorganization]

- **8.2.11** Air units can disorganize movement of Soviet (only) ground units.
- **8.2.12 1 SP** must be used for each target hex to disorganize Soviet movement.
- **8.2.13** Each SP used adds movement cost of +1 MP to the movement on target hex.
- **8.2.14** If a Player adds second SP to target a single hex then a unit moving through it rolls two dice (2D6). On result of **2**, **3 or 4** the unit loses 1 CEL.
- **8.2.15** Maximum **2 SPs** can be used for the mission on single hex.
- **8.2.16** Unit **starting** its movement under movement disorganization influence loses MPs and rolls for loses according to 8.2.14.

Example:

German Player targets 7 hexes by a disorganization mission. If Soviet Player moved 57th armored brigade along the road then he needs to pay additional 1 MP per each hex influenced by German air missions.

294th infantry division that starts movement on hex influenced by German air mission has its MPs reduced by 1. It still needs to pay additional 1 MP (2 MPs in total) for movement within influenced area.

If German Player carried 2 missions then Soviet units would have to spend



+2 MPs per hex influenced by the missions and/or lose 2 MPs if they start movement on such hexes. Each unit would need to roll for loses per each target hex.

[river crossing attack]

- **8.2.17** Air units can attack enemy units crossing **big rivers** in Movement and Strategic Movement Phase.
- **8.2.18** During river crossing attack missions Player receives number of air attacks equal to **doubled** value of air SPs used.
- **8.2.19** Player assigns any number of the attacks to given hex(es). If more than 1 hex is chosen than they must be connected with each other.
- **8.2.20** Each enemy unit crossing river must roll 1 dice (1K6) for **each** such air attack assigned to the hex:
 - \Rightarrow result 1 5 means no losses
 - ⇒ result of 6 means loss of 1 CEL.

Note:

River crossing attack targets hex that unit enters after it crossed big river.

Example:

Unit must roll twice if 2 air attacks are assigned to hex of its river crossing.

- **8.2.21** Unlimited number of units can be attacked during one turn.
- **8.2.22** Ground units crossing rivers through bridge are not influenced by river crossing disorganization missions.

[supply mission]

- **8.2.23** Allied air units (American and British) can supply friendly ground units.
- **8.2.24** Player must spend at least **7 SPs** of air units to carry out supply mission.
- **8.2.25** Player must roll 1 dice (1K6) for each air unit carrying supply mission on result of 6, the mission is unsuccessful.
- **8.2.26** Each successful supply mission lowers OoS level of units on given hex by 1.

Example:

Player carries 3 air supply missions in order to supply infantry division (3 counters with OoS level = 4 each). Player places his air units on hex with infantry division positions. Player rolls 3 dices with result of 1, 4 and 6. This means that only 2 missions were successful. All division's regiments on the hex have their OoS reduced by 2.

9.0 Headquarter (HQ)

[9.1] General Rules





- **9.1.1** HQ counter does not have ZoC.
- **9.1.2** HQ counter has 10 MPs and is moves like trucked units.
- **9.1.3** HQ counter can enter hexes inaccessible for trucked units (swamps, mountains) for cost of **5 MPs**.
- **9.1.4** HQ has 1 CEL.

Note:

As a result Player can eliminate HQ instead of regular unit when combat results obliges him to carry loses.

- **9.1.5** HQ is eliminated if enemy regular unit enters hex with it (if HQ is alone on hex).
- **9.1.6** Elimination of HQ gives the opposing Player 5 CMs to be used in next 2 Combat Phases.

Example:

Player loses HQ during a combat (Phase 4, Turn 5). Opposing Player gains 5 CMs he can use during Phase 10 on Turn 5 and Phase 4 on Turn 6.

He can use all 5 CMs in one combat or can divide them and use in multiple combats.

- **9.1.7** CMs gained due to HQ elimination can be used for combats within 8 hexes from elimination field.
- **9.1.8** See 5.1.9.

[9.2] Combat Influence

- **9.2.1** If **all** units in given combat are within friendly HQ range, then Player can add (if defending) or subtract (if attacking) **1** from dice roll for combat result (see 5.2.1 pt. e)).
- **9.2.2** HQ range is as follows:

American, British, German	4
Soviet and other nations	3

- **9.2.3** HQ influence is not cumulated Players cannot add/subtract more than 1 from dice roll.
- **9.2.4** Both attacking and defending player can gain HQ combat modifier (in this case influence equals out).

10.0 Supply

[10.1] General Rules

- **10.1.1** Line of Supply (LoS) is a path of hexes connecting a unit with Supply Base.
- **10.1.2** LoS for unit is checked in Player's Supply Phase.
- **10.1.3** Each unit traces its LoS independently from other units. LoS of a unit is not limited in any way by LoSes of other friendly units.
- **10.1.4** Supply Bases are defined for each scenario (they are usually map edge, a town or given HQ unit).
- **10.1.5** LoS can be traced through roads without range limits.
- 10.1.6 LoS can be traced through off-road hexes for distance allowed by supply MPs limit.
- **10.1.7** Number of off-road supply MPs is specific for each nation.

Americans, British	12 MPs
Germans	10 MPs
Soviets (and their allies, e.g. Polish People's Army)	8 MPs
German allies (Romanians, Italians etc.)	7 MPs

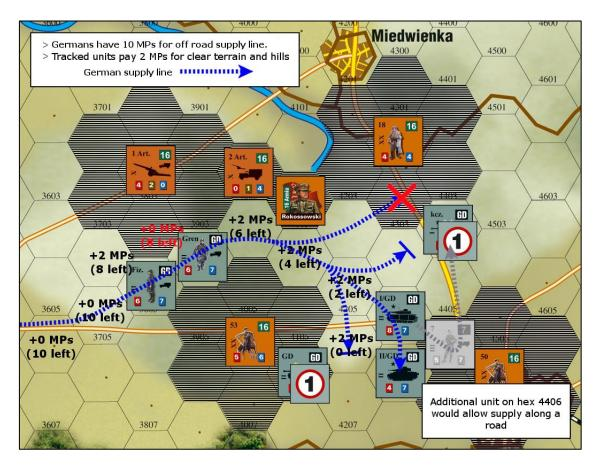
- **10.1.8** In order to provide supplies LoS must "reach" unit's hex (starting from a road hex). It is done by spending supply MPs they are spent analogously to trucked unit's movement rules (e.g. LoS cannot be traced through swamps or mountains).
- **10.1.9** Supply MPs are not spent for tracing off-road LoS between friendly units on adjacent hexes.
- **10.1.10**LoS cannot be traced through enemy units and/or their ZoCs unless the hex is occupied by friendly regular unit.
- **10.1.11**For LoS tracing it is assumed that **all** enemy units and all enemy towns have ZoC (excluding artillery in transport setup and HQs).

Example:

Line of Supply is traced from western edge of the map to units of "GrossDeutchland" division. Due to presence of enemy units blocking the roads Germans must trace supply line through off-road hexes. The limit of 10 MPs German Player can use allows him to reach 2 armored battalions but only because 2 motorized infantry units extend the line by 1 hex. Even then assault guns brigade (on hex 4106) and Tiger tanks company (on hex 4404) are out of supply.

To supply assault guns brigade there must have been a unit between it and supplied armored battalions since after reaching a road on hex 4206 Germans have no more supply MPs to spend and cannot supply further off-road units.

To supply Tiger company German Player could move additional unit on hex 4303 and allow to trace supply line through ZoC of Soviet 18th infantry division or could move a unit on hex 4406 to allow tracing LoS on road through ZoC of Soviet 50th cavalry division.



[10.2] Out of Supply

- **10.2.1** Unit's that are unable to trace LoS during Player's Supply Phase are considered Out of Supply (OoS) and covered with counter marking OoS level equal to **1**.
- **10.2.2** OoS units have their movement and attack strength halved (they still have full strength in defense).
- **10.2.3** Player, by increasing OoS level of unit by 1, can:
 - ⇒ move unit using its full MPs limit
 - ⇒ attack using unit's full strength

Example:

If Player moves unit out of supply using its full Movement Points limit and then attack using units full strength that OoS level of this unit is increased by 2.

- **10.2.4** Unit's OoS level is increased by **1** when:
 - ⇒ unit is successfully attacked by enemy (result Dx)
 - ⇒ unit's attack fails (defender does not obtain Dx result)

Example:

If OoS unit moves with full Movement Points limit, and then <u>unsuccessfully</u> attacks using its full strength then its OoS level increases by 3. If in subsequent Combat Phase unit is successfully attacked by enemy than its OoS level increases additionally by 1.

10.2.5 OoS modifications are made just after the action (movement or combat) which changes it.

10.2.6 Each OoS unit undergoes surrender procedure during Supply Phase:

Surrender Procedure:

Player rolls two dices (2K6) and then subtracts the result from current OoS level. If OoS level modified this way is greater than 0 then unit surrender and its counter is eliminated from the game.

- **10.2.7** If OoS unit regains supply (Player can trace LoS to the unit at the beginning of Supply Phase) then its OoS level is reduced by 4.
- **10.2.8** Unit which OoS level is 0 or less regains all its base combat statistics (SPs and MPs).

Example.

It will take 2 Turns with full supply for unit with OoS equal to 5 to regain full combat abilities.

11.0 Reinforcements

[11.1] General Rules

- **11.1.1** Reinforcements for each Player are provided in game scenarios.
- 11.1.2 Reinforcements can enter map in entry zones (hexes) described in game scenarios.
- **11.1.3** Reinforcements can enter map during Movement Phases and Strategic Movement Phases.
- **11.1.4** Reinforcements cannot enter the map from entry zones controlled by enemy.
- **11.1.5** If reinforcement units cannot enter the map stacked on one hex then Player should divide them into stacks and add entry hex MPs cost for movement of each next stack. This effect is cumulated for subsequent reinforcement stacks.

Example:

Player has 10 full infantry units (2 CELs each) and decides they enter the map from one hex. This number of units must be grouped into no less than 3 stacks.

Assuming that entry hex is woods and infantry pays 2 MPs to enter it, the cost of entry is as follows:

- ⇒ first stack (selected by the Player pays) 2 MPs to enter this hex
- ⇒ second stack pays 4 MPs to enter this hex
- ⇒ third stack would need to pay 6 MPs to enter this hex (but since infantry units are not likely to have 6 MPs this unit will have to wait until next Movement Phase to enter the map or Player would have to change entry zone see below)

If unit enters the map through hex with road and infantry movement cost on the road is e.g. 0.5 MP than:

- \Rightarrow first stack would pay 0.5 MP to enter the hex
- \Rightarrow second stack would pay 1 MP to enter the hex
- ⇒ third stack would pay 1.5 MPs to enter the hex

[11.2] Entry Zone Changing

Player may want to or be forced to (by enemy controlling entry zone) to change entry hexes for his units.

11.2.1 Player can change entry zone and enter adjacent entry zone in the same Movement Phase at cost of half of unit's MPs.

Example:

Second armored division (7 MPs) was to enter the map from entry (hex) zone C. In the same Movement Phase Player can switch entry zone and enter the map from zone (hex) B or D with his division having 3.5 MPs for entering the map and subsequent movement.

11.2.2 Player can delay unit's entry and 'move' by 3 entry zones instead of entering the map. On next Movement Phase such unit(s) can enter the map from new entry zone using all theirs MPs.

Example:

There are 10 entry zones: A, B, C, D, E, F, G, H, I and J. According to scenario Player can enter his reinforcements in zone C.

During current Movement Phase Player can enter zone C with unit's all MPs, zones B or D with half units' MPs or enter zones A, B, C, D, E and F in next Movement Phase using unit's all MPs.

To enter from zones G, H and I Player would need to delay entry of his units by 2 turns. To enter from zone J Player would need to delay entry of his units by 3 turns



- **11.2.3** Unit can leave map **through entry zone** during Movement Phase or Strategic Movement Phase. On next Movement Phase unit is treated as reinforcement unit that can enter the map in the same entry zone (or delay its entry and move to different entry zone).
- **11.2.4** If there are no entry zones printed on map (and scenario enters units from edge of the map) Player should treat each road that leaves the edge of the map as separate entry zone.

COMPLIMENTARY RULES

Rules in this section – for simplicity – can be omitted during first games.

12.0 Strategic Movement

Strategic movement allows Player to relocate his units after all attacks were made therefore he can exploit any gaps that was created as a result of combats.



[12.1] General Rules

- **12.1.1** Strategic Movement Phase (Phases 5 and 11) allows Player to move his units after Combat Phase.
- **12.1.2** Strategic Movement (SM) can be made by units that were not activated during their Movement Phase and did not fight during their Combat Phase.
- **12.1.3** All movement rules (see [3.0]) apply to Strategic Movement.
- **12.1.4** Units to be moved in Strategic Movement are to be marked with 'Strategic Movement' counter.

[12.2] Detailed Rules

- **12.2.1** Units that are in enemy ZoC cannot make SM.
- **12.2.2** Units cannot enter enemy ZoC during SM.
- 12.2.3 For SM units MPs are reduced by 2.

Example:

Motorized infantry regiment normally has 7 MPs. During Strategic Movement unit's MPs are reduced to 5 MPs.

13.0 Tactical Concentration

[13.1] General Rules

- **13.1.1** Tactical Concentration (TC) applies to German and Allied divisions or Soviet armored/mechanized corps.
- **13.1.2** If 3 units of the same division/corps take part in a combat than commanding Player gains **1 CM**.
- **13.1.3** It is not required that units are on the same hex.
- **13.1.4** TC effect is cumulated.

Example:

If 9 units of 3 different divisions (3 of each) take part in a combat then Player gains 3 CMs.

If 6 units of single division take part in a combat then Player gains 2 CMs.

13.1.5 Unit's organic artillery (e.g. artillery of armored or motorized divisions) count for TC even if artillery uses ranged fire to support regular units.

14.0 Bridges

[14.1] General Rules





- **14.1.1** All bridges are objects (hence can be e.g. destroyed by artillery and/or aircrafts).
- **14.1.2** Destroyed bridges can be marked by 'bridge destroyed' counter or by removal of 'bridge' counter.
- **14.1.3** Bridges are controlled analogous to other objectives, but if opposing units are on each sides of the bridge then Player whose unit was first at the bridge controls it.

Example:

Bridge connects hexes A and B and there is German garrison on hex B. The bridge is owned by Germans.

Allied unit(s) moved to hex A, attacked Germans and forced them to retreat from hex B. Now the bridge is controlled by Allies.

Even if Germans reenter hex B the bridge will still be controlled by Allies (and only they will be able to destroy it) until they decide (or are forced) to empty hex A and Germans stay on the other side.

14.1.4 Bridge can be destroyed only by Player who controls it.

[14.2] Rivers and Streams

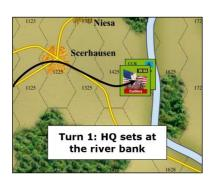
- **14.2.1** Bridges on river or stream can be destroyed by any regular or HQ unit at cost of **1 MP** (unit must be on any side of the bridge).
- **14.2.2** Bridge on river or stream can be rebuild by any non-artillery unit within HQ range (HQ itself can also rebuild bridge) at cost of **3 MPs**.
- **14.2.3** Bridges on rivers or streams can only be rebuilt. Player cannot build a bridge if there is no bridge printed on the map.

[14.3] Big Rivers

- **14.3.1** Bridges on big river can be destroyed by any regular or HQ unit at cost of **3 MP** (unit must be on any side of the bridge).
- **14.3.2** Bridge on big river can be **built or rebuilt** by a HQ unit according to following procedure:
 - ⇒ HQ unit must be at one of the river's sides at the end of its Supply Phase.
 - ⇒ In his next Movement Phase Player declares bridge building and secretly notes hexes connected (HQ uses all its MPs for bridge building).
 - ⇒ If other hex of the river (that bridge is going to connect) is controlled (not in enemy ZoC or friendly regular unit on both hexes) by the Player till next Turn's Movement Phase then bridge is built and can be used in this Movement Phase (HQ uses all its MPs for bridge building).

Example:

In Turn 5 HQ unit takes part in pursuit that ends at the bank of big river (hex A). In Turn 6, during Movement Phase, Player can declare bridge building (to connect hex A with hex B). If Player manages to control hex B till Movement Phase on Turn 7 then it is built and can be used from this phase.







- **14.3.3** One bridge can be built/rebuilt by one HQ only
- **14.3.4** During bridge building HQ unit cannot move (it can be attacked but must stay on the hex).

15.0 Special Units

Some units during combat had special abilities that could not be included in Strength Point factor. Such units' positive or negative influence during combat is described in this chapter.

[15.1] Starred Units

- **15.1.1** Units that had considerable advantage during a fight are marked by colored stars which reference unit's special abilities that can be used in combat.
- **15.1.2** Special abilities are described in below table:

Counter	Color	Influence	Attack	Defense
1/2 16	black star	Influence combat against unfortified units. Disabled if enemy uses white star. Disables yellow stars.	YES (if enemy is not fortified)	YES
Flak * * * * * * * * * * * * * * * * * * *	white star	Influence combat against enemy mechanized units (and armored cars) Disables black and yellow stars.	YES (see 15.1.5)	YES
244 StuG	yellow star	Influences any attack. Disabled if enemy uses black or white star.	YES	NO
150 BPanc.	blue star	Influences any combat. Cannot be disabled by enemy stars.	YES	YES

- **15.1.3** Each star provides +1 CM during combat.
- **15.1.4** Star influence is cumulated.
- **15.1.5** Towed units (e.g. towed anti-tank guns) can use their abilities only in defense.
- **15.1.6** Player can decide if he wants to use unit's special ability (see 15.1.7).

- **15.1.7** If Player uses special ability during combat and suffers any loses than at least 1 CEL must be reduced from units using their abilities during the combat.
- **15.1.8** Unit's special abilities cannot be used in assault through big river.

[15.2] Resilience Groups (RG)

Resilience Groups (RG) are units which task is to defend given hex as long as possible. (Polish name: "Grupa Oporu" - GO)



- **15.2.1** RG units do not have MPs and cannot move (and retreat).
- 15.2.2 RG units do not have ZoC.
- 15.2.3 RG units provide +1 CM for hex defense.

[15.3] *Volkssturm (VS)*

Volkssturm (VS) units are non-experienced units pulled together from youngsters and elderly men when no regular units were available.



- **15.3.1** Enemy Player gains **2 CMs** when fighting (in defense and in attack) with VS unit(s).
- **15.3.2** VS combat weakness can be overridden by stacking it with regular unit(s). Each regular unit stacked with VS unit reduces enemy advantage **by 1 CM**.

 Therefore you need two regular units on hex to have Volkssturm fight normally.
- **15.3.3** VS units can reinforce regular (non-motorized) infantry units (only). If both units are on the same hex and do not move during Movement Phase infantry then unit can regain 1 CEL taking that from VS unit.
- **15.3.4** 1 CEL per Turn can be gained by 1 infantry unit.

[15.4] Fortifications Units (FU)

Those units were designed, trained and equipped to fight in fortified positions. (Polish name: "Rejon Umocniony" - RU)



- **15.4.1** Fortification Unit (FU) provides **2 CMs** when defending in any fortifications.
- **15.4.2** Use of FU unit's special ability is voluntary.
- **15.4.3** If Player uses FU unit's special ability during combat and suffers any loses than at least 1 CEL must be reduced from those units.

16.0 Unit Masking

[16.1] General Rules







- **16.1.1** During game Players cannot look what's in enemy stacks (effectively only top counter is visible in this case).
- **16.1.2** Player can cover his units with masking auxiliary counters which disallows to see top unit on the stack.
- **16.1.3** Players can look up enemy stacks that took part in combat during and after it until end of current Combat phase.
- **16.1.4** When enemy units are on adjacent hex then following information must be provided by opponent:
 - ⇒ enemy units are fortified: unit type of each counter
 - ⇒ enemy units are not fortified: unit type and number of CELs of each counter

TABLES

TERRAIN INFLUENCE (SUMMER 1942)

	Move	ement	
	motorized (mechanized)	non-motorized	combat
clear	2 (1)	1	-
hills	2 (1.5)	1	-1
forest	+2 (+1)	+1	-1
city ¹⁾	1	1	-1
town	1	1	-1
main road	1/3 (1/2)	1/2	-
side road	1/2 (1)	1 ²⁾	-
river	+1	+1	-2
Doniec	+2	+1	-1
swamps	inaccessible	2	1/2 A ³⁾

- 1) Area made by 2 or more town hexes. Each city hex is connected with the other by main route.
- 2) If all movement is made on side road (brown color) then unit can move one additional hex on this road
- 3) Attacker's strength is halved

TERRAIN INFLUENCE (WINTER 1943)

	Move				
	motorized (mechanized)	non-motorized	combat		
clear	3 (2)	1.5	-		
hills	3 (2.5)	2	-1		
forest	+2 (+1)	+1	-1		
city ¹⁾	1	1	-1		
town	1	1	-1		
main road	1/3 (1/2)	1/2	-		
side road	1/2 (1)	1 ²⁾	-		
river	+2	+1.5	-2		
Doniec	+3	+2	-1		
swamps	3 (2)	3	-		

- 1) Area made by 2 or more town hexes. Each city hex is connected with the other by main route.
- 2) If all movement is made on side road (brown color) then unit can move one additional hex on this road

Air Attack

SDc used					2 dice	es (2K6	5) roll				
SPs used	2	3	4	5	6	7	8	9	10	11	12
1 - 2	-	-	-	-	-	-	-	-	-	-	-1
3 - 5	-1	-	-	-	-	-	-	-	-	-1	-1
6 - 8	-1D	-1	-	-	-	-	-	-	-1	-1	-1D
9 - 12	-1D	-1D	-1	-1	-	-	-	-1	-1	-1D	-1D
13 - 16	-	-1D	-1D	-1	-1	-1	-1	-1	-1	-1D	-
17+	-2D	-	-1D	-1	-1	-1	-1	-1	-1D	-	-2D

^{-1 -} Player loses 1 CEL

Doubled defender's terrain modifiers must be subtracted from air SPs used

Artillery Fire

SPs used					2 dice	es (2K6	6) roll				
	2	3	4	5	6	7	8	9	10	11	12
1 - 2	-1	-	-	-	-	-	-	-	-	-	•
3 - 5	-1	D	•	-	-	-	-	-	-	•	D
6 - 8	-1D	-1D	•	•	-	-	-	-	•	-1	-1D
9 - 12	-1D	-1D	D	•	-	-	-	•	D	-1D	-1D
13 - 16	-	-1D	D	•	•	-	•	D	-1D	-1D	-
17+	-	-1D	-1D	-1•	-1	-1	-1	-1•	-1D	-1D	-

^{-1 -} Player loses 1 CEL

Doubled defender's terrain modifiers must be subtracted from artillery SPs used

Attack on Objects (artillery or air support)

SDc used					2 dice	es (2K0	6) roll				
SPs used	2	3	4	5	6	7	8	9	10	11	12
1 - 2	D	-	-	-	-	-	-	-	-	-	-
3 - 5	D	D	-	-	-	-	-	-	-	D	D
6 - 8	D	D	D	-	-	-	-	-	D	D	D
9 - 12	-	D	D	D	-	-	-	D	D	D	-
13 - 16	-	-	D	D	D	-	D	D	D	-	-
17+	-	-	D	D	D	D	D	D	D	D	-

D – object destroyed

D - units on hex are disorganized

D - units on hex disorganized

^{• -} disorganization test

COMBAT TABLE

dice roll	1:4	1:3	1:2	1:1	2:1	3:1	4:1	5:1	6:1	7:1	8:1	9:1	10:1
2	-1 / -1D	-1 / D1D	-1 / D1D	-1 / D2D	-1 / D3D	-1 / D3D	-1 / D3D	-1 / D4D	-1 / D4D	-1 / D4D	-1 / D4D	-1 / D5D	-1 / D5D -1
3	-1 / -	-1 / D1	• / D1	• / D2	• / D2 -1	• / D3 -1	• / D3 -1	• / D3 -1	• / D4 -1	• / D5 -1			
4	A1•/-	• / -1	• / D1	• / D1	• / D2	• / D3	• / D3	• / D3	• / D3	• / D4 -1			
5	A1 -1 / -	-1/-	-1 / -1	• / D1	• / D2	• / D2	- / D3	- / D3	- / D3	- / D3	- / D4	- / D4	- / D4 -1
6	A1 -1 / -	A1•/-	-1 / -1	- / D1	- / D2	- / D2	- / D2	- / D3	- / D3	- / D3	- / D3	- / D4	- / D4 -1
7	A2 -1 / -	A1/-	A1 / -	-1 / -1	- / D1	- / D2	- / D2	- / D2	- / D3	- / D3	- / D3 -1	- / D3 -1	- / D4
8	A2 -2 / -1	A1 -1 / -	A1 / -	-1 / -1	- / D1	- / D2	- / D2	- / D2	- / D2 -1	- / D3 -1	- / D3	- / D3 -1	- / D3
9	A2 -2 / -	A2 -1 / -1	A1 -1 / -	-1/-	-1 / D1	- / D1	• / D2 -1	• / D2 -1	• / D2	- / D2	- / D3	- / D3	- / D3
10	A2 -2 / -	A2 -2 / -	A2 -1 / -1	A1/-	-1 / D1 -1	-1 / D1 -1	-1 / D2	- / D2	- / D2	• / D2	• / D2	• / D3	- / D3
11	A2 -2 / -	A2 -2 / -	A2 -2 / -	A1 -1 / -	-1 / -1	-1/ -1	-1 / D1	-1 / D2	• / D3				
12	A2D -2 / -1	A2D -2 / -1	A2D -2 / -1	A2D -1 / -1	D -1/ -1	D-1/-1	D-1/-1	D-1/D1	D-1/D2	D-1/D2	D-1/D2	D-1/D2	D-1/D2

Modifications: terrain, HQ, tactical concentration, units' abilities

Examples:

-1 / -1 => both Players lose 1 SP

D2 -1 => defender must retreat by 2 hexes and loses 1 SP

- -1 / D2 -1 => attacker loses 1 SP, defender retreats by 2 hexes and loses 1 SP
- -1 / D4D => attacker loses 1 SP, defender retreats by 4 hexes and disorganize

A1D => attacker retreats by 1 hex and disorganize

Setup Aid

Some units have specific names that are printed on the counter. For setup clarity standard unit name is given and any specific name unit can have is provided in round brackets.

Setup examples:

54 100	54, 277/100 INF-R 6309	9, 6211(FF)	Two regiments of 100 th infantry (light) division are to be placed on hexes 6309 and/or 6211 in Field Fortifications
196 68	196/68 INF-R	5824(FF)	196 infantry regiment of 68 th infantry division in Field Fortifications is to be put on hex 5824.
244 StuG ** 3 7	244 AG-B (StuG)	3019	Assault Guns battalion is to be put on hex 3019. Name on the counter is <i>StuG</i> .
Street Art/XVII	HQ XVII, Art./XVII	1205	HQ and artillery of XVII Corps are to be put on hex 1205.
GPanc. 9	ARM-BR (GPanc.)	5603 (FF)	Armored brigade of 9 Army is to be put on hex 5603 in Field Fortifications. Name on the counter is <i>GPanc</i> .
5 Gw. 6	5 ARM-BR	3617	5 th armored guards brigade of 6 Army is to be put on hex 3617.
28/1	VI CAV (26, 28, 49)	4520	VI Cavalry Corps is to be put on hex 4520. Corp's units are 26, 28 and 49 cavalry division.
1/2 * 64 16 79 16 17 17 16 17 17 16 17 17	17 V - 16 ARM	A	16 th armored division enters the map on May 17 th from zone A.

SCENARIOS

Kharkov 1942

(historical scenario)

Soviet offensive near Kharkov in 1942 was a great surprise for Germans. It was expected that Red Army will launch attack directly on Kharkov but the event that Russians will be able to commence equally strong push from their bridgehead was unexpected. STAWKA's orders were clear: Kharkov was to be liberated from German's hands.

Initially the offensive went smoothly and Wehrmacht was retreating towards Kharkov. But as the days went the resistance grew and armored divisions countered.

Initiative changed when German 1st Armored Army launched a counter offensive from the south. Operation "Friedericus" was aimed at cutting all Soviet units on the Western bank off. German assault moved swiftly and brought doom for attacking Soviet armies. German's next strategic objective was Caucasus…

Scenario Notes

- ⇒ Scenario starts on May 12th and ends on May 28th 1942. (18 turns).
- ⇒ Initiative (moves first): **Soviets**.
- ⇒ Soviet Player places bridges between hexes: 1602-1603, 1902-1903 and 2204-2104
- ⇒ Some units starts in Field Fortifications (FF) or Improved Fortifications (IF).

Supply

- ⇒ **Germans**: Western, Southern and Northern edge of the map, Kharkov.
- ⇒ **Soviets**: Eastern edge of the map.

German Setup

257 INF	5901(1)(FF)	HQ VI , Art./VI KA (Roma	<i>(mian)</i> 5328
188, 169/68 INF-R	6103, 6204(FF)	5, 20/4 INF-R (Romanian)	4625, 4426(FF)
HQ XXXXIV, Art./XXX	XIV 6303	21/4 INF-R (Romanian)	4627
207, 204/97 INF-R (light)	6305, 6307(FF)	A, B/454 INF-R	4225, 4024(FF)
54, 277/100 INF-R (light)	6309, 6211(FF)	183, 179/62 INF-R	3823, 3721(FF)
108/14 MOT-R	6213(FF)	442/168 INF-R	3620(FF)
1 INF (mountain) 621	5,6217,6218(FF)	HQ VIII , Art./VIII KA	3421
HQ III , Art./III	6315	1, 2/108 INF-R (Hung.)	3419, 3316(FF)
2 INF (<i>Romanian</i>) 6220.	, 6222, 6023 (FF)	261/113 INF-R	4530
196/68 INF-R	5824(FF)	260/113 INF-R	3627
525, 526/298 INF-R	5625, 5326(FF)	268/113 INF-R	2424
527/298 INF-R	5527(FF)	244 AG-B (StuG)	3019
85, 93/1 INF-R (Romanian)	5125, 4925(FF)	HQ XI	5927
5J/1 INF-R (Romanian)	5127	191, 194/71 INF-R	3113

190/62 INF-R	3413(IF)	HQ LI , Art./LI	2008 (IF)
131/44 INF-R	3809 (IF)	226/79 INF-R	1503 (IF)
134/44 INF-R	3607 (IF)	208/79 INF-R	1304 (IF)
132/44 INF-R	3406 (IF)	212/79 INF-R	1203 (IF)
523/297 INF-R	3105 (IF)	HQ XVII , Art./XV	II 1205
524/297 INF-R	2505 (IF)	222/75 INF-R	803 (IF)
522/297 INF-R	2609 (IF)	202/75 INF-R	501 (IF)
514/294 INF-R	2307 (IF)	172/75 INF-R	304
515/294 INF-R	2106 (IF)	417/168 INF-R	104
513/294 INF-R	1905 (IF)	HQ XXIX , Art./XX	XIX 404
429/168 INF-R	1705 (IF)	1, 2 Art./6A	Kharkov (Charków)
211/71 INF -R	2008 (IF)	3 ARM, 23 ARM	Kharkov (Charków)

Reinforcements:

13 V - 20 INF (<i>Romanian</i>)	D	17 V - 57 INF Kharkov (Charko	ów)
15 V - 577, 578/305 INF-R	2319	17 V - Art./1 APanc.	A
15 V - 576/305 INF-R	3131	17 V - Art./17 A	C
16 V - 3, 6 MOT-R (Bers.) (<i>Italian</i>)	D	17 V - 389 INF	A
16 V - 100/100 MOT-R	В	17 V - 60 MOT	C
16 V - 97/97 MOT-R	A	17 V - 16 ARM	A
16 V - 384 INF	A	18 V - 210 AG-B(StuG)	A
16 V - 101 INF (<i>light</i>)	A	25 V - 22 ARM	В
16 V - HQ XIV , art./XIV, 14 ARM	C	26 V - 295 INF	A
17 V - 88 INF	P		

Soviet Setup

9 Army		393 INF.	4122 (FF)
HQ, Art.	5410	VI CAV (26, 28, 49)	4520
78 INF-BR	5700 (IF)	II CAV (38, 62, 70)	4718
333 INF	5702 (IF)		
ARM-BR (GPanc.)	5603 (FF)	6 Army	
V CAV (34, 60, 79)	5403 (FF)	HQ , 37 ARM-BR	3915
51 INF	5904 (IF)	248 INF	3921(FF)
335 INF	6105 (IF)	411 INF	3618(FF)
349 INF	6107 (IF)	253 INF	3517(FF)
106 INF	6010 (IF)	41 INF	3515(FF)
341 INF	6013 (IF)	266 INF	3820
		1 Art.	3919
57 Army		38 ARM-BR	4019
HQ , Art., 14 INF	5320	5 ARM-BR	3617
351 INF	6015, 6017 (IF)	48 ARM-BR	3616
99 INF	6019, 6021 (IF)	3 Art.	3514
317 INF	5822, 5523 (IF)	47 INF	3513
150 INF	5324, 5024 (IF)	2 Art.	3716
		103 INF	3815
Bobkin Group		337 INF	3811
HQ , Art.	4321	XXI ARM (64, 198, 199)	4114
270 INF	4723 (FF)		
7 ARM-BR	4423 (FF)		

38 Army		162 INF.	2202
HQ	2302	1 Art.	2004
XXIII ARM (6, 130, 131)	4216	2 Art.	1903
343 INF	4103	3 Art.	1803
304 INF	3907, 3705 (FF)	13 INF, 90 ARM-BR	2005
199 INF	3404, 3003 (FF)	244 INF, 57 ARM-BR	1904
277 INF	3401	169 INF, 84 ARM-BR	1804
300 INF	2405	175 INF	1704
81 INF., 133/XXII ARM	-BR 2306	38 INF	1801
124 INF., 13/XXII ARM	-BR 2206		
2 art.	2205	21 Army	
226 INF, 36/XXII ARM-	BR 2105	HQ, Art.	1601
51/XXII MOT-BR	2104	227 INF, 10 ARM-BR	1603
1 Art.	2104	293 INF	1502
		76 INF	1301 (FF)
28 Army		301 INF	902 (FF)
HQ	2000	297 INF	700 (FF)
6 ARM-BR	2301		

Reinforcements:

13 V - III CAV (28 Army)	R	26 V – XXIV ARM (2, 4 <i>Gw.</i> , 54)	T
18 V – ARM-R (GPanc) (with yellow star)	T	26 V - 216, 102, 255, 347 INF	S or T
18 V - 296 INF, 3 ARM-BR (<i>37 Army</i>)	T		
19 V - 242 INF, 114 ARM-BR	S	218, 230, 275, 295 INF, Art./37 A	T
23 V - 278 INF	S	(1 unit per turn after Germans captured	l Izjum)
23 V - 156 ARM-BR 168 ARM-BR	S		

Air Support (SPs)

	Germans	Soviets
12 V	-	8
13 V	3	7
14 V	4	6
15 V	5	5
16 V	6	4
17 V	10	3
18 V	12	2
19 V	12	2
20 V	13	-
21 V	13	-
22 V	14	-
23 V	14	-
24 V	14	-
25 V	14	-
26 V	13	-
27 V	13	-
28 V	13	-

Victory Conditions

German strategic victory is achieved when there is no supplied Soviet unit on the Western part of Doniec (excluding hexes 4804 and 4904).

Soviet strategic victory is achieved for capturing 5 or more hexes of Kharkov.

Tactical victory:

1 VP is earned for control over each of the following hexes: 4909, 5022, 4804, 3322, 2915, 2319, 3132, 713, 2609, 2008, 1705, 1410, 1306.

Player with higher number of VPs wins the game by tactical victory.

Kharkov 1943

(historical scenario)

Soviet offensive has diminished and now all the corps were retreating. They were followed by German's elite SS and Wehrmacht panzer corps. Red Army's loses were tremendous, but not from direct combat but due to lack of proper logistics. Hundreds of Soviet tanks laid down on Ukrainian steppes.

Germans were moving towards Kharkov in hope to capture huge Soviet stockpiles of this major supply base. Axis intelligence was correct. The whole city was one tremendous stock house of fuel, ammo and food gathered by the Red Army for the last month. Who could predict that so soon after Stalingrad defeat the Soviet tanks will be not the hunters but the prey? Orders were given to defend the city for every cost it required.

The most embarrassing fact was that it would be very inconvenient to admit that one of the major Soviet cities was lost again after its liberation was triumphantly announced just a few weeks ago. Extended fight at extreme low temperature started.

Scenario Notes

- ⇒ Scenario starts on February 24th and ends on March 17th 1943. (22 turns).
- ⇒ Initiative (moves first): **Germans**.

Supply

- ⇒ **Germans**: Western and Southern edge of the map.
- ⇒ **Soviets**: Eastern edge of the map and Kharkov.

German Setup

3 ARM	6303	106/15 INF-R	5734
228 AG-B (StuG)	6303	2 ARM SS	6131, 5830, 5530
HQ III , Art./III	6403	HQ LVII , Art./LVI	I 5732
681/333 INF-R	6409	203 AG-B (StuG)	5732
11 ARM	6309	3 ARM SS	5330,5231,4931,4630
7 ARM	6214	1 ARM SS	3828,3528,3229,
HQ XXXX , Art./XXXX	6414		2929,2728,2726
243 AG-B (StuG)	6315	HQ II SS, 1 Art./II	3032
680/333 INF-R	6416	AT-B (Flak)	3131
5 MOT SS	6217, 6218	11 INF-R SS (-1 CE	EL) 3132
679/333INF-R	6423	320 INF	2425, 2125, 1926
17 ARM	6420	MOT-R "Thule"/3 A	ARM SS 1829
HQ XXXXVIII, Art./XXXXV	III 6423	10 INF-R SS (-1 CE	EL) 1831
6 ARM	6326	HQ Raus	1732
81/15 INF-R	6432	167 INF (-2 CELs)	1431, 1332, 934
88/15 INF-R	5831	168 INF (-1 CEL)	634, 335, 135

13 V - ARM GD H C Soviet Setup
Soviet Setup 172 INF 3427 173 INF 3427 174 INF 3627 369 INF 133 106 INF-BR 4026 116 ARM-BR (-1 CEL) 1128 1 CAV (I Gw., 2 Gw., 7Gw.) (-3 CELs) 4319 192 ARM-BR (-1 CEL) 530 1 Guards Army HQ 5022 180 INF 2423 35 INF, 267 INF (-1 CEL) 4928,4929 180 INF 733 44 INF 6015 161 INF 932 1, 15Gw./1 G ARM-BR 5529 37 INF-BR 1231 244 INF 6323 270 INF (-1 CEL) 825 16Gw., 17Gw./1 G ARM-BR 5529 37 INF-BR 1231 244 INF 6027 60 INF 1429 10 INF-BR (ski) 5923 25 INF 6027 160 INF 1429 10 INF-BR (ski) 5923 25 INF 1627 5 INF-BR (ski) 5923 25 INF 1627 5 INF-BR (ski) 5923 25 INF 1627 25 INF-BR (ski) 5924 25 INF 5918 25 INF-BR (ski) 5925 25 INF 5918 25 INF 5918 25 INF 2423 X ARM (-1 CEL) 5812 111 INF 2624 XVIII A
40 Army
40 Army
HQ 123 6 INF 3627 309 INF 133 106 INF-BR 4026 116 ARM-BR (-1 CEL) 1128 I CAV (1 Gw., 2 Gw., 7 Gw.) (-3 CELs) 4319 192 ARM-BR (-1 CEL) 530 1 Guards Army HQ 5022 HQ 824 58 INF 5023 219 INF 423 35 INF, 267 INF (-1 CEL) 4928,4929 180 INF 932 1, 15 Gw./1 G ARM-BR 5230 270 INF (-1 CEL) 825 16 Gw., 17 Gw./1 G ARM-BR 5229 37 INF-BR 1231 244 INF 5829 37 INF-BR 1231 244 INF 5829 37 INF-BR 1231 244 INF 6027 160 INF 1429 10 INF-BR (ski) 5923 25 INF 1627 5 INF-BR (ski) 5923 35 INF 1825 195 INF 5918 XII ARM (-1 CEL) 2024 XV ARM (-1 CEL) 2016 III ARM (-1 CEL) 5916 48 INF 2423 X ARM (-1 CEL) 5812 VI CAV (-1 CEL) 2825 IV Gw. ARM 5611 201 ARM-BR (-1 CEL) 2825 IV Gw. ARM 5611 201 ARM-BR (-1 CEL) 2825 IV Gw. ARM 5611 201 ARM-BR (-1 CEL) 2825 IV Gw. ARM 5611 201 ARM-BR (-1 CEL) 2825 IV Gw. ARM 5611 201 ARM-BR (-1 CEL) 2825 IV Gw. ARM 5611 201 ARM-BR (-1 CEL) 2825 IV Gw. ARM 5611 201 ARM-BR (-1 CEL) 2825 IV Gw. ARM 5611 201 ARM-BR (-1 CEL) 2825 IV Gw. ARM 5611 201 ARM-BR (-1 CEL) 2825 IV Gw. ARM 5611 201 ARM-BR (-1 CEL) 2825 IV Gw. ARM 5611 201 ARM-BR (-1 CEL) 2825 IV Gw. ARM 5611 201 ARM-BR (-1 CEL) 3826 ARM-BR (GPanc.) (-1 CEL) Slawiańsk HQ 3620 ARM-BR (GPanc.) (-1 CEL) Slawiańsk HQ 3620 ARM-BR (GPanc.) (-1 CEL) Slawiańsk Slawiańsk
HQ 123 6 INF 3627 309 INF 133 106 INF-BR 4026 116 ARM-BR (-1 CEL) 1128 I CAV (1 Gw., 2 Gw., 7 Gw.) (-3 CELs) 4319 192 ARM-BR (-1 CEL) 530 1 Guards Army HQ 5022 HQ 824 58 INF 5023 219 INF 423 35 INF, 267 INF (-1 CEL) 4928,4929 180 INF 932 1, 15 Gw./1 G ARM-BR 5230 270 INF (-1 CEL) 825 16 Gw., 17 Gw./1 G ARM-BR 5229 37 INF-BR 1231 244 INF 5829 37 INF-BR 1231 244 INF 5829 37 INF-BR 1231 244 INF 6027 160 INF 1429 10 INF-BR (ski) 5923 25 INF 1627 5 INF-BR (ski) 5923 35 INF 1825 195 INF 5918 XII ARM (-1 CEL) 2024 XV ARM (-1 CEL) 2016 III ARM (-1 CEL) 5916 48 INF 2423 X ARM (-1 CEL) 5812 VI CAV (-1 CEL) 2825 IV Gw. ARM 5611 201 ARM-BR (-1 CEL) 2825 IV Gw. ARM 5611 201 ARM-BR (-1 CEL) 2825 IV Gw. ARM 5611 201 ARM-BR (-1 CEL) 2825 IV Gw. ARM 5611 201 ARM-BR (-1 CEL) 2825 IV Gw. ARM 5611 201 ARM-BR (-1 CEL) 2825 IV Gw. ARM 5611 201 ARM-BR (-1 CEL) 2825 IV Gw. ARM 5611 201 ARM-BR (-1 CEL) 2825 IV Gw. ARM 5611 201 ARM-BR (-1 CEL) 2825 IV Gw. ARM 5611 201 ARM-BR (-1 CEL) 2825 IV Gw. ARM 5611 201 ARM-BR (-1 CEL) 2825 IV Gw. ARM 5611 201 ARM-BR (-1 CEL) 2825 IV Gw. ARM 5611 201 ARM-BR (-1 CEL) 3826 ARM-BR (GPanc.) (-1 CEL) Slawiańsk HQ 3620 ARM-BR (GPanc.) (-1 CEL) Slawiańsk HQ 3620 ARM-BR (GPanc.) (-1 CEL) Slawiańsk Slawiańsk
133 106 INF-BR 4026 116 ARM-BR (-1 CEL) 1128 I CAV (I Gw., 2 Gw., 7Gw.) (-3 CELs) 192 ARM-BR (-1 CEL) 530 1
116 ARM-BR (-1 CEL)
192 ARM-BR (-1 CEL) 69 Army HQ 824 FOR SINF 1023 180 INF 123 180 INF 161 INF 1733 144 INF 161 INF 161 INF 1733 174 INF-BR 1734 174 INF-BR 1752 175 INF-BR 1752 176 INF-BR 1773 176 INF-BR 1773 176 INF-BR 1773 1774 1775 1775 1775 1775 1775 1775 1775
1 Guards Army HQ 5022 HQ 824 58 INF 5023 219 INF 423 35 INF, 267 INF (-1CEL) 4928,4929 180 INF 733 44 INF 6015 161 INF 932 1, 15Gw,/I G ARM-BR 5230 270 INF (-1 CEL) 825 16Gw, 17Gw,/I G ARM-BR 5529 37 INF-BR 1231 244 INF 5829 XXV ARM (16, 111, 162, 175) (-4 CELs) 3 Armored Army 6229, 6329 HQ 1916 41 INF 6027 160 INF 1429 10 INF-BR (ski) 5923 25 INF 1627 5 INF-BR (ski) 6021 305 INF 1825 195 INF 5918 XII ARM (-1 CEL) 2024 XV ARM (-1 CEL) 2024 XV ARM (-1 CEL) 2016 III ARM (-1 CEL) 5916 48 INF 2423 X ARM (-1 CEL) 5812 111 INF 2624 XVIII ARM (-1 CEL) 5812 VI CAV (-1 CEL) 2825 IV Gw. ARM 5611 201 ARM-BR (-1 CEL) 2825 IV Gw. ARM 5611 201 ARM-BR (-1 CEL) 2825 IV Gw. ARM 5611 201 ARM-BR (-1 CEL) 2825 IV Gw. ARM 5611 201 ARM-BR (-1 CEL) 2825 IV Gw. ARM 5611 201 ARM-BR (-1 CEL) 2825 IV Gw. ARM 5611 201 ARM-BR (-1 CEL) 2825 IV Gw. ARM 5611 201 ARM-BR (-1 CEL) 2825 IV Gw. ARM 5611 201 ARM-BR (-1 CEL) 2825 IV Gw. ARM 5611 201 ARM-BR (-1 CEL) 2825 IV Gw. ARM 5611 201 ARM-BR (-1 CEL) 2825 IV Gw. ARM 5611 201 ARM-BR (-1 CEL) 2825 IV Gw. ARM 5611 201 ARM-BR (-1 CEL) 2825 IV Gw. ARM 5611 201 ARM-BR (-1 CEL) 2825 IV Gw. ARM 5611 201 ARM-BR (-1 CEL) 2825 IV Gw. ARM 5611 201 ARM-BR (-1 CEL) 3620 ARM-BR (GPanc.) (-1 CEL) Slawiańsk HQ 3620 ARM-BR (GPanc.) (-1 CEL) Slawiańsk 350 INF 3227
69 Army HQ 5022 HQ 824 58 INF 5023 219 INF 423 35 INF, 267 INF (-1CEL) 4928,4929 180 INF 733 44 INF 6015 161 INF 932 1, 15Gw,/I G ARM-BR 5230 270 INF (-1 CEL) 825 16Gw, 17Gw,/I G ARM-BR 5529 37 INF-BR 1231 244 INF 5829 XXV ARM (16, 111, 162, 175) (-4 CELs) 5829 3 Armored Army 6229, 6329 HQ 1916 41 INF 6027 160 INF 1429 10 INF-BR (ski) 5923 25 INF 1627 5 INF-BR (ski) 6021 305 INF 1825 195 INF 5918 XII ARM (-1 CEL) 2024 2024 XV ARM (-1 CEL) 2024 2024 XV ARM (-1 CEL) 2016 III ARM (-1 CEL) 5916 48 INF 2423 X ARM (-1 CEL) 5812 VI CAV (-1 CEL) 2825 IV Gw. ARM 5611 201 ARM-BR (-1 CEL) 2825 IV Gw. ARM 5611 201 ARM-BR (-
HQ 824 58 INF 5023 219 INF 423 35 INF, 267 INF (-1CEL) 4928,4929 180 INF 733 44 INF 6015 161 INF 932 1, 15Gw./I G ARM-BR 5230 270 INF (-1 CEL) 825 16Gw., 17Gw./I G ARM-BR 5529 37 INF-BR 1231 244 INF 6229, 6329 HQ 1916 41 INF 6229, 6329 HQ 1916 41 INF 6027 160 INF 1429 10 INF-BR (ski) 5923 25 INF 1627 5 INF-BR (ski) 6021 305 INF 1825 195 INF 5918 XII ARM (-1 CEL) 2024 XV ARM (-1 CEL) 2024 XV ARM (-1 CEL) 2016 III ARM (-1 CEL) 5916 48 INF 2423 X ARM (-1 CEL) 5812 VI CAV (-1 CEL) 2825 IV Gw. ARM 5611 201 ARM-BR (-1 CEL) 2825 IV Gw. ARM 5611 201 ARM-BR (-1 CEL) 2825 INF 6010 184 INF 3026 7 INF-BR (ski) 6008 38 INF 5905 6 Army 7000 ARM-BR (GPanc.) (-1 CEL) Slawiańsk HQ 3620 ARM-BR (GPanc.) (-1 CEL) Slawiańsk 350 INF 3227
219 INF
180 INF 733 44 INF 6015 161 INF 932 1, 15Gw./1 G ARM-BR 5230 270 INF (-1 CEL) 825 16Gw., 17Gw./I G ARM-BR 5529 37 INF-BR 1231 244 INF 5829 XXV ARM (16, 111, 162, 175) (-4 CELs) 6229, 6329 HQ 1916 41 INF 6027 160 INF 1429 10 INF-BR (ski) 5923 25 INF 1627 5 INF-BR (ski) 6021 305 INF 1825 195 INF 5918 XII ARM (-1 CEL) 2024 Popow Group 179 ARM-BR 2014 HQ 5509 62 INF (-1 CEL) 2016 III ARM (-1 CEL) 5916 48 INF 2423 X ARM (-1 CEL) 5812 VI CAV (-1 CEL) 2825 IV Gw. ARM 5611 201 ARM-BR (-1 CEL) 2825 1V Gw. ARM 5611 201 ARM-BR (-1 CEL) 2825 52 INF 6010 184 INF 3026 7 INF-BR (ski) 6008 38 INF 5905 57 INF Slawiańsk HQ 3620
161 INF 932 1, 15Gw./I G ARM-BR 5230 270 INF (-1 CEL) 825 16Gw., 17Gw./I G ARM-BR 5529 37 INF-BR 1231 244 INF 5829 XXV ARM (16, 111, 162, 175) (-4 CELs) 6229, 6329 HQ 1916 41 INF 6027 160 INF 1429 10 INF-BR (ski) 5923 25 INF 1627 5 INF-BR (ski) 6021 305 INF 1825 195 INF 5918 XII ARM (-1 CEL) 2024 Popow Group 5509 XV ARM (-1 CEL) 2024 Popow Group 5509 48 INF 2423 X ARM (-1 CEL) 5916 48 INF 2423 X ARM (-1 CEL) 5812 VI CAV (-1 CEL) 2825 IV Gw. ARM 5611 201 ARM-BR (-1 CEL) 2825 IV Gw. ARM 5611 201 ARM-BR (-1 CEL) 2825 52 INF 6010 184 INF 3026 7 INF-BR (ski) 6008 38 INF 5905 6 Army 57 INF Sławiańsk HQ 3620 ARM-BR (GPanc.) (-1 CEL)
270 INF (-1 CEL) 825 16Gw., 17Gw./I G ARM-BR 5529 37 INF-BR 1231 244 INF 5829 XXV ARM (16, 111, 162, 175) (-4 CELs) 6229, 6329 HQ 1916 41 INF 6027 160 INF 1429 10 INF-BR (ski) 5923 25 INF 1627 5 INF-BR (ski) 6021 305 INF 1825 195 INF 5918 XII ARM (-1 CEL) 2024 Popow Group 5509 179 ARM-BR 2014 HQ 5509 62 INF (-1 CEL) 2016 III ARM (-1 CEL) 5916 48 INF 2423 X ARM (-1 CEL) 5812 VI CAV (-1 CEL) 2825 IV Gw. ARM 5611 201 ARM-BR (-1 CEL) 2825 IV Gw. ARM 5611 201 ARM-BR (-1 CEL) 2825 52 INF 6010 184 INF 3026 7 INF-BR (ski) 6008 38 INF 5905 6 Army 57 INF Sławiańsk HQ 3620 ARM-BR (GPanc.) (-1 CEL) Sławiańsk 350 INF 3227
37 INF-BR 1231 244 INF 5829 XXV ARM (16, 111, 162, 175) (-4 CELs) 3 Armored Army 6229, 6329 HQ 1916 41 INF 6027 160 INF 1429 10 INF-BR (ski) 5923 25 INF 1627 5 INF-BR (ski) 6021 305 INF 1825 195 INF 5918 XII ARM (-1 CEL) 2024 XV ARM (-1 CEL) 2024 V Popow Group 179 ARM-BR 2014 HQ 5509 62 INF (-1 CEL) 2016 III ARM (-1 CEL) 5916 48 INF 2423 X ARM (-1 CEL) 5812 VI CAV (-1 CEL) 2825 IV Gw. ARM 5611 201 ARM-BR (-1 CEL) 2825 52 INF 6010 184 INF 3026 7 INF-BR (ski) 6008 38 INF 5905 6 Army Feinforcements:
XXV ARM (16, 111, 162, 175) (-4 CELs) 3 Armored Army 6229, 6329 HQ 1916 41 INF 6027 160 INF 1429 10 INF-BR (ski) 5923 25 INF 1627 5 INF-BR (ski) 6021 305 INF 1825 195 INF 5918 XII ARM (-1 CEL) 2024 Popow Group VARM (-1 CEL) 509 48 V ARM - 1 CEL) 2014 HQ 5509 62 INF (-1 CEL) 2016 III ARM (-1 CEL) 5916 48 INF 2423 X ARM (-1 CEL) 5812 111 INF 2624 XVIII ARM (-1 CEL) 5812 VI CAV (-1 CEL) 2825 IV Gw. ARM 5611 201 ARM-BR (-1 CEL) 2825 52 INF 6010 184 INF 3026 7 INF-BR (ski) 6008 38 INF 5905 6 Army 57 INF Sławiańsk HQ Reinforcements:
3 Armored Army 6229, 6329 HQ 1916 41 INF 6027 160 INF 1429 10 INF-BR (ski) 5923 25 INF 1627 5 INF-BR (ski) 6021 305 INF 1825 195 INF 5918 XII ARM (-1 CEL) 2024 Popow Group 179 ARM-BR 2014 HQ 5509 62 INF (-1 CEL) 2016 III ARM (-1 CEL) 5916 48 INF 2423 X ARM (-1 CEL) 5812 111 INF 2624 XVIII ARM (-1 CEL) 5812 VI CAV (-1 CEL) 2825 IV Gw. ARM 5611 201 ARM-BR (-1 CEL) 2825 52 INF 6010 184 INF 3026 7 INF-BR (ski) 6008 38 INF 5905 6 Army 57 INF Sławiańsk Reinforcements:
HQ 1916 41 INF 6027 160 INF 1429 10 INF-BR (ski) 5923 25 INF 1627 5 INF-BR (ski) 6021 305 INF 1825 195 INF 5918 XII ARM (-1 CEL) 2024 Popow Group 179 ARM-BR 2014 HQ 5509 62 INF (-1 CEL) 2016 III ARM (-1 CEL) 5916 48 INF 2423 X ARM (-1 CEL) 5812 111 INF 2624 XVIII ARM (-1 CEL) 5812 VI CAV (-1 CEL) 2825 IV Gw. ARM 5611 201 ARM-BR (-1 CEL) 2825 52 INF 6010 184 INF 3026 7 INF-BR (ski) 6008 38 INF 5905 6 Army 57 INF Sławiańsk HQ 3620 ARM-BR (GPanc.) (-1 CEL) Sławiańsk 350 INF 3227
160 INF 1429 10 INF-BR (ski) 5923 25 INF 1627 5 INF-BR (ski) 6021 305 INF 1825 195 INF 5918 XII ARM (-1 CEL) 2024 Popow Group 179 ARM-BR 2014 HQ 5509 62 INF (-1 CEL) 2016 III ARM (-1 CEL) 5916 48 INF 2423 X ARM (-1 CEL) 5812 111 INF 2624 XVIII ARM (-1 CEL) 5812 VI CAV (-1 CEL) 2825 IV Gw. ARM 5611 201 ARM-BR (-1 CEL) 2825 52 INF 6010 184 INF 3026 7 INF-BR (ski) 6008 38 INF 5905 6 Army 57 INF Sławiańsk HQ 3620 ARM-BR (GPanc.) (-1 CEL) Sławiańsk 350 INF 3227
25 INF
XII ARM (-1 CEL) XV ARM (-1 CEL) 179 ARM-BR 2014 48 INF 2423 X ARM (-1 CEL) 25812 111 INF 2624 XVIII ARM (-1 CEL) 5812 VI CAV (-1 CEL) 2825 VI GW. ARM 5611 2014 ARM-BR (-1 CEL) 5812 VI CAV (-1 CEL) 5812 VI CAV (-1 CEL) 5815 7 INF-BR (ski) 6008 38 INF 5905 6 Army 7 INF-BR (GPanc.) (-1 CEL) 8 Sławiańsk HQ 3620 ARM-BR (GPanc.) (-1 CEL) 8 Sławiańsk Reinforcements:
XV ARM (-1 CEL) 2024 Popow Group 179 ARM-BR 2014 HQ 5509 62 INF (-1 CEL) 2016 III ARM (-1 CEL) 5916 48 INF 2423 X ARM (-1 CEL) 5812 111 INF 2624 XVIII ARM (-1 CEL) 5812 VI CAV (-1 CEL) 2825 IV Gw. ARM 5611 201 ARM-BR (-1 CEL) 2825 52 INF 6010 184 INF 3026 7 INF-BR (ski) 6008 38 INF 5905 6 Army 57 INF Sławiańsk HQ 3620 ARM-BR (GPanc.) (-1 CEL) Sławiańsk 350 INF 3227
179 ARM-BR 2014 HQ 5509 62 INF (-1 CEL) 2016 III ARM (-1 CEL) 5916 48 INF 2423 X ARM (-1 CEL) 5812 111 INF 2624 XVIII ARM (-1 CEL) 5812 VI CAV (-1 CEL) 2825 IV Gw. ARM 5611 201 ARM-BR (-1 CEL) 2825 52 INF 6010 184 INF 3026 7 INF-BR (ski) 6008 38 INF 5905 6 Army 57 INF Sławiańsk HQ 3620 ARM-BR (GPanc.) (-1 CEL) Sławiańsk 350 INF 3227
179 ARM-BR 2014 HQ 5509 62 INF (-1 CEL) 2016 III ARM (-1 CEL) 5916 48 INF 2423 X ARM (-1 CEL) 5812 111 INF 2624 XVIII ARM (-1 CEL) 5812 VI CAV (-1 CEL) 2825 IV Gw. ARM 5611 201 ARM-BR (-1 CEL) 2825 52 INF 6010 184 INF 3026 7 INF-BR (ski) 6008 38 INF 5905 6 Army 57 INF Sławiańsk HQ 3620 ARM-BR (GPanc.) (-1 CEL) Sławiańsk 350 INF 3227
48 INF 2423 X ARM (-1 CEL) 5812 111 INF 2624 XVIII ARM (-1 CEL) 5812 VI CAV (-1 CEL) 2825 IV Gw. ARM 5611 201 ARM-BR (-1 CEL) 2825 52 INF 6010 184 INF 3026 7 INF-BR (ski) 6008 38 INF 5905 6 Army 57 INF Sławiańsk HQ 3620 ARM-BR (GPanc.) (-1 CEL) Sławiańsk 350 INF 3227 Reinforcements:
111 INF 2624 XVIII ARM (-1 CEL) 5812 VI CAV (-1 CEL) 2825 IV Gw. ARM 5611 201 ARM-BR (-1 CEL) 2825 52 INF 6010 184 INF 3026 7 INF-BR (ski) 6008 38 INF 5905 6 Army 57 INF Sławiańsk HQ 3620 ARM-BR (GPanc.) (-1 CEL) Sławiańsk 350 INF 3227 Reinforcements:
VI CAV (-1 CEL) 2825 IV Gw. ARM 5611 201 ARM-BR (-1 CEL) 2825 52 INF 6010 184 INF 3026 7 INF-BR (ski) 6008 38 INF 5905 6 Army 57 INF Sławiańsk HQ 3620 ARM-BR (GPanc.) (-1 CEL) Sławiańsk 350 INF 3227
201 ARM-BR (-1 CEL) 184 INF 3026 7 INF-BR (ski) 38 INF 5905 6 Army 57 INF Sławiańsk HQ 3620 ARM-BR (GPanc.) (-1 CEL) Sławiańsk 350 INF Reinforcements:
184 INF 3026 7 INF-BR (ski) 6008 38 INF 5905 6 Army 57 INF Sławiańsk HQ 3620 ARM-BR (GPanc.) (-1 CEL) Sławiańsk 350 INF 3227 Reinforcements:
184 INF 3026 7 INF-BR (ski) 6008 38 INF 5905 6 Army 57 INF Sławiańsk HQ 3620 ARM-BR (GPanc.) (-1 CEL) Sławiańsk 350 INF 3227 Reinforcements:
6 Army HQ 3620 ARM-BR (GPanc.) (-1 CEL) Sławiańsk 350 INF Reinforcements:
HQ 3620 ARM-BR (GPanc.) (-1 CEL) Sławiańsk 350 INF 3227 Reinforcements:
350 INF 3227 Reinforcements:
Reinforcements:
27 II - 263 INF S 9 III - 137 ARM-BR(-1CEL)
,
1 III - 20 INF T Kharkov (Charków)
3 III - 229 INF-BR T 12 III - II ARM (4, 4 Gw., 25 Gw., 26 Gw.) Q
5 III - 152 INF S 12 III - III ARM (2, 3 Gw., 18 Gw., 19 Gw.) P
7 III - 100 INF, 107 INF, 183 INF, 13 III - 113 INF
340 INF, V ARM M 18 III - 15 INF R
8 III - 19 INF, 303 INF, 86 ARM-BR, 18 III - 253 INF-BR
17 MOT-BR (NKWD)
Kharkov (Charków)

Air Support (SPs)

	Germans	Soviets
24 II	8	3
25 II	8	3
26 II	8	3
27 II	9	2 2 2 2 2 2 2 2 2 2 2
28 II	9	2
1 III	9	2
2 III	9	2
3 III	9	2
4 III	9	2
5 III	9	2
6 III	10	2
7 III	10	2
8 III	10	
9 III	10	2 2
10 III	9	2
11 III	9	2
12 III	9	2
13 III	9	2 2 2 2 2
14 III	8	2
15 III	8	2
16 III	8	2
17 III	8	2

Victory Conditions

German strategic victory is achieved when Kharkow (Charków) and Bielgorod (Biełgorod) are captured at any moment of the game.

Soviet strategic victory is achieved for holding Kharkov, Bielgorod and Izjum till the end of the game

Tactical victory:

1 VP is earned for control over each of the following hexes: Sławiańsk (all hexes), 4804, 2915, 2609, 718, 2319, 1820, 3413, 2104, 1410, 713.

Player with higher number of VPs wins the game by tactical victory.



Black Snow

(historical scenario)

Germans was just at the gates of Kharkov. Just a few days and the great success will be announced. German tanks were pushing forward destroying every defenses on their way...

Meanwhile Soviets shook off the shock and begin to reorganize. New strategic defensive line on Doniec river was being created. Still, west of Kharkov the offensive was being carried out. STAVKA still believed that Red Army can regain the initiative and destroy German spearheads. Was this plans feasible?

Scenario Notes

- ⇒ Scenario starts on March 5th and ends on March 21st 1944. (17 turns).
- ⇒ Initiative (moves first): **Germans**.

16 III - 168 INF (-2 CELs)

Supply

- ⇒ **Germans**: Western and Southern edge of the map.
- ⇒ **Soviets**: Eastern edge of the map and Kharkov.

German Setup

2 ADM (2 CEL)	6000		
3 ARM (-3 CELs)	6002	3 ARM SS (-2 CELs)	
HQ III , Art./III	5901		3120, 3222, 3323
333 INF	5900, 5502, 5203	2 ARM SS (-2 CELs)	
7 ARM (-3 CELs)	4904		3324, 3125, 2924
228 AG-B (StuG)	5006	1 ARM SS (-2 CELs)	
5 MOT SS (-3 CELs)			2725, 2627, 2429
4907	, 4909, 4711, 4410	ARM GD	2331, 2232
HQ XXXX, Art./XXXX	K 5010	MOT-R "Thule"/3 ARM	4 SS 2332
15 INF (-2 CELs)	4308, 3910, 3513	11 INF-R SS (-1CEL)	3122
17 ARM	3017	AT-B (Flak)	3131
6 ARM	3019	10 INF-R SS (-1 CEL)	2036
243 AG-B (StuG)	3218	HQ II SS, 1 Art./II	2629
HQ LVII , Art./LVII	3218	HQ Raus	1935
11 ARM	3420	320 INF	2033, 1934, 1635
203 AG-B (StuG)	3421	167 INF (-2 CELs)	1435, 1236
HQ XXXXVIII, Art./X	XXXVIII 3421		
Reinforcements:			
10 III - 75 INF	Krasnograd	16 III - 19 ARM (-2 CE	(Ls) Krasnograd

936

Soviet Setup

1 Guards Army HQ	3406	111 INF (-1 CEL) 35 INF (-1 CEL)	3224 2616
57 INF (-1 CEL)	5400	219 INF (-1 CEL)	3224
229 INF-BR	5102	184 INF (-1 CEL)	3224
195 INF (-1 CEL)	4803		
		3 Armored Army	
Popow Group		HQ	2016
HQ	4901	305 INF	2326
38 INF (-1 CEL)	4703	160 INF	2229
52 INF (-1 CEL)	4704	180 INF	2031
44 INF (-1 CEL)	4505	37 INF-BR	1832
20 INF	4106	161 INF	1333
XVIII ARM (-1 CEL)	4700	309 INF	935
263 INF	3809	XII ARM (-1 CEL)	2523
I CAV (-3 CELs)	3710	XV ARM (-1 CEL)	3123
6 Army			
HQ	2609	40 Army	
267 INF (-1 CEL)	3413	HQ	132
6 INF (-1 CEL)	3214	116 ARM-BR (-1 CEL)	534
106 INF-BR (-1 CEL)	3110	270 INF (-1 CEL)	1928
152 INF	3015	192 ARM-BR (-1 CEL)	1532
25 INF (-1 CEL)	2915		
350 INF (-1 CEL)	2818	69 Army	
62 INF (-1 CEL)	2820	HQ	1626
253 INF-BR	2721	172 INF (-1 CEL)	3123
48 INF	2425		

Reinforcements:

6 III - 179 ARM-BR (-1 CEL)	9 III - 137 ARM-BR (-1 CEL)	
Kharkov (Charków)	Kharkov (Charków)	
7 III - 100 INF, 107 INF, 183 INF,	12 III - II ARM (4, 4 Gw., 25 Gw., 26 Gw.) Q	
340 INF, V ARM M	12 III - III ARM (2, 3 Gw., 18 Gw., 19 Gw.) P	
8 III - 19 INF, 303 INF, 86 ARM-BR,	13 III - 113 INF R	
17 MOT-BR (NKWD)	18 III - 15 INF R	
Kharkov (Charków)		

Air Support (SPs)

	Germans	Soviets
5 III	9	2
6 III	10	2
7 III	10	2
8 III	10	2
9 III	10	2
10 III	9	2
11 III	9	2
12 III	9	2
13 III	9	2
14 III	8	2
15 III	8	2
16 III	8	2
17 III	8	2
18 III	7	2
19 III	7	2
20 III	7	2
21 III	7	2

Victory Conditions

German strategic victory is achieved when Kharkow (Charków) and Bielgorod (Biełgorod) are captured at any moment of the game.

Soviet strategic victory is achieved for holding Kharkov, Bielgorod and Izjum till the end of the game

Tactical victory:

1 VP is earned for control over each hex of the following cities: Kharkov, Bielgorod, Żmijew (2815, 2915), Czugujew (2609), Achtyrka (132, 133), Kazaczaja Łopań (713), Bogoduchow (824, 825), hex 2104.

Player with higher number of VPs wins the game by tactical victory.

